



Article

A Computational Analysis of the Reaction of SO₂ with Amino Acid Anions: Implications for Its Chemisorption in Biobased Ionic Liquids

Vanessa Piacentini ¹, Andrea Le Donne ², Stefano Russo ¹ and Enrico Bodo ^{1,*}

- Chemistry Department, University of Rome "La Sapienza", 00185 Rome, Italy; vanessa.piacentini@uniroma1.it (V.P.); stefano.russo@uniroma1.it (S.R.)
- Department of Chemical, Pharmaceutical and Agricultural Sciences, University of Ferrara, 44121 Ferrara, Italy; andrea.ledonne@unife.it
- * Correspondence: enrico.bodo@uniroma1.it

Abstract: We report a series of calculations to elucidate one possible mechanism of SO_2 chemisorption in amino acid-based ionic liquids. Such systems have been successfully exploited as CO_2 absorbents and, since SO_2 is also a by-product of fossil fuels' combustion, their ability in capturing SO_2 has been assessed by recent experiments. This work is exclusively focused on evaluating the efficiency of the chemical trapping of SO_2 by analyzing its reaction with the amino group of the amino acid. We have found that, overall, SO_2 is less reactive than CO_2 , and that the specific amino acid side chain (either acid or basic) does not play a relevant role. We noticed that bimolecular absorption processes are quite unlikely to take place, a notable difference with CO_2 . The barriers along the reaction paths are found to be non-negligible, around 7–11 kcal/mol, and the thermodynamic of the reaction appears, from our models, unfavorable.

Keywords: SO₂ capture; amino acids; ionic liquids



Citation: Piacentini, V.; Le Donne, A.; Russo, S.; Bodo, E. A Computational Analysis of the Reaction of SO₂ with Amino Acid Anions: Implications for Its Chemisorption in Biobased Ionic Liquids. *Molecules* 2022, 27, 3604. https://doi.org/10.3390/molecules27113604

Academic Editor: Marzio Rosi

Received: 13 May 2022 Accepted: 2 June 2022 Published: 3 June 2022

Publisher's Note: MDPI stays neutral with regard to jurisdictional claims in published maps and institutional affiliations.



Copyright: © 2022 by the authors. Licensee MDPI, Basel, Switzerland. This article is an open access article distributed under the terms and conditions of the Creative Commons Attribution (CC BY) license (https://creativecommons.org/licenses/by/4.0/).

1. Introduction

 SO_2 is a colorless and poisonous gas and represents one of the main atmospheric pollutants generated by anthropic activities. Each year, around 150 million tons of SO_2 are produced by various human activities, mainly burning fossil fuels, industrial processes, and energy production [1–3]. The anthropic SO_2 is mainly produced by fossil fuel processing since SO_2 is typically removed from liquid fuels before usage. Atmospheric SO_2 can be oxidated to SO_3 , which reacts with water to form H_2SO_4 , leading to the appearance of corrosive agents in the atmosphere. The ensuing soil and water acidification has been an environmental problem that has fortunately decreased its impact in recent years due to the adoption of measures aimed at a strong reduction of SO_2 emissions, especially from gas exhaust due to the automotive compartment [4,5].

A reduction in SO₂ pollution is achieved either by removing the gas from fuel prior to combustion or removing the gas after combustion by treatment of the flue gas (FDG, flue gas desulfurization) [6,7].

In FGD, different chemistries can be used to remove SO₂, among others the most notable involve the use of limestone, magnesium oxide, and ammonia [8]. Most, if not all, of these absorption processes are irreversible and do not allow for SO₂ recycling despite it being a useful chemical in industry. The only reversible absorption processes are those based on the use of amine solutions (in the same way they are employed for CO₂ absorption [9]), but the process is far from being optimal due to the loss of amines in the stream gas.

Due to their low vapor pressure and their intrinsic ability to be functionalized for specific purposes [10], ionic liquids (ILs) have been proposed as possible green absorbing

Molecules **2022**, 27, 3604 2 of 10

agents for CO_2 and SO_2 removal from gasses in industrial settings [8,11,12]. The absorption of SO_2 in ILs can be physical [8,13,14] or chemical [15–18]. Our interest, in the present work, is the chemical absorption process whereby an SO_2 molecule reacts with a specific group of the IL molecular ions and gives rise to a new chemical specie.

In analogy with what has been seen for CO_2 [19,20], we explore the reaction mechanisms between an amino acid (AA) anion and SO_2 . Amino acid-based ILs (AAILS) have attracted the interest of a part of the research community because of their intrinsic biocompatibility [21–29] and, in particular, have been implemented as efficient chemisorbing media for CO_2 absorption from flue gas [30–36].

A possible mechanism of the chemical reaction has already been proposed in [37], where the products have been characterized using FTIR spectroscopy. In [38], it has been shown how aqueous solutions of AAILs are efficient absorbent media and how SO_2 can be regenerated after absorption by heating at $100\,^{\circ}$ C. In [39], a guanidium-based IL has been shown to undergo chemical reaction by means of its NH_2 group to yield an $-NH-SO_2$ structure.

This work is focused on understanding the mechanisms of the reaction between an AA anion and the SO₂ molecule using ab initio calculations. We do not consider the problem of the diffusion of the SO₂ molecule inside the fluid, nor do we include water in the calculation, but we shall assume an anhydrous IL and that the SO₂ is already in the proximity of the reactive terminal of the AA anion, which is the NH₂ group. To maintain generality, we had to adopt a simplified model that produces universal results, possibly independent of the many variables at play in real systems: we treat environmental effects using an approximate, continuum solvent model, and we do not include a cationic partner. While the latter sounds like an oversimplification, it is the only way to maintain the widest generality. While the cation does play a role in the reaction, it appears very difficult to assess it using ab initio modeling, since the binding motif and energy of an ionic couple in the bulk phase would be inevitably different from those that we can obtain in an isolated system. We also point out that the study of the effect of the cationic partner on the reaction mechanisms would require a different computational strategy and a systematic study of its presence upon varying coordinating properties, size, and steric shape. Such study lies outside the scope of the present work, which focuses exclusively on the reactivity of the anions.

Finally, to support our choice, we mention the data reported in [32,40] for the analogous reaction with CO_2 , that show how different cations have a limited effect in modifying both the reaction profile and the energetic barriers associated with the proton transfer step, especially when compared to the effect of a change in the AA anion.

2. Methods

The calculations have been performed using the g16 program [41] and the B3LYP functional combined with the 6-311+G(d,p) basis set, and corrected for dispersion interaction using the empirical GD3 approach of Grimme [42]. All structures have been fully optimized without constraints. Each stationary point has been further characterized by a harmonic frequency calculation, and the zero-point-energies (ZPE) have been added to the electronic energy. Thermodynamic functions such as the Gibbs free energy have been computed under room conditions. The uniqueness of the transition state has been verified using a suitable IRC (intrinsic reaction coordinate) calculation for all the structures presented. Electronic density and population analysis has been performed using Janpa [43].

All calculations have been performed in gas phase and in the solvent phase using the SMD, the universal solvation model based on solute electron density [44], with parameters of the acetonitrile solvent that can be used as representative of the dielectric screening acting in these liquids [19]. When possible, the SMD model has been modified to account for the measured dielectric constant of the IL.

The three AA anions that have been used to study the SO_2 absorption process are: glycine (Gly), cysteine (Cys), and lysine (Lys), which have different chemical motifs on

Molecules **2022**, 27, 3604 3 of 10

their side chains and could be representative of the variety of AA. The generic chemical reaction [37] between SO_2 and the AA anion proceeds as reported in Scheme 1: Initially, there is a non-covalent complex, \mathbf{R} , between the two molecules. This complex evolves through a transition state, \mathbf{TS} , where a proton transfer occurs to produce the product, \mathbf{P} . The specific mechanism depends on the type of AA anion and, in particular, in which way the proton transfer proceeds; for example, it can also take place between the $-NH_2^+-$ and the SO_2^- groups, thus producing, first, a sulfinic acid derivative, which undergoes an isomerization to the carboxylic acid form \mathbf{P} . In addition, and as we shall see below, a second basic functional group of the AA can be, at least in principle, involved in the proton transfer step.

Scheme 1. Generic reaction for the addition of SO₂ to an AA anion.

3. Results

3.1. The Glycinate Reaction

We begin our presentation by looking at the results on the simplest AA anion, i.e., Gly, that serves here as an exemplar case for all aliphatic AA anions. The optimized structures along two possible reaction paths (that differs from the nature of the proton transfer) are reported in Figure 1. The top one involves a transition state with a 5-member ring (Gly-TS5) structure, and the bottom one a 4-member ring (Gly-TS4). In the former, the proton transfer involves the carboxylate, and in the latter the SO_2^- group. Both transition states require the formation of a positive charge formally located on the tetravalent nitrogen atom and of a negative charge on the oxygens of the $-SO_2$ group.

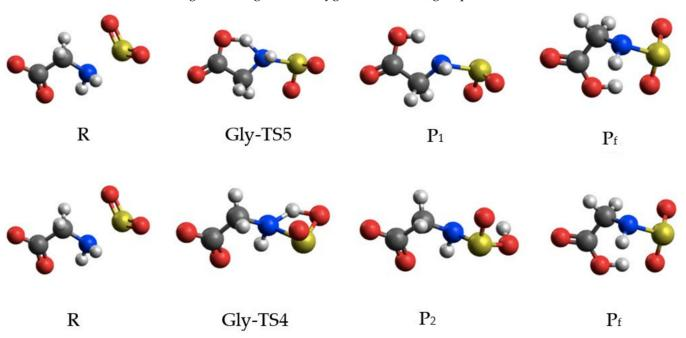


Figure 1. Stationary point geometries along the reaction of [Gly]⁻ with SO₂. (**Top**): Path with a 5-mamber transition state that sees the transfer of a proton toward the carboxylate. (**Bottom**): Path involving a 4-member ring with proton transfer on the SO₂. The last two structures in the top sequence are conformers, while those of the bottom sequence are isomers.

Molecules **2022**, 27, 3604 4 of 10

While for a CO_2 molecule the pre-reaction complex has a strong zwitterionic character, for SO_2 , the appearance of a charge separation takes place only when the process has already significantly evolved through the reaction coordinate [19]. Our calculations show that for SO_2 , there is almost no trace of zwitterion formation in the pre-reaction complex. This is already a clear sign of a diminished propensity of SO_2 to react with the amino group.

The path involving Gly-TS5 terminates to the product P_1 that has the proton on the carboxylate, as expected, and the final product P_f is only a more stable conformer of the same structure. The path involving Gly-PT4 produces a structure that has the proton on the $-SO_2$ group that evolves to the same P_f product of the first path by isomerization. The energetic path is in accordance with the expected acidity of the $-SO_2H$ and $-CO_2H$ groups.

The energies of the **Gly-TS5** path in the gas phase are reported in Figure 2. With respect to the isolated reactants (**IR**), the reaction is highly exothermic with a $\Delta_r H$ of -26.4 kcal/mol and a $\Delta_r G$ of -13.0 kcal/mol. The reduced value of the reaction free energy is due to the unfavorable entropic contribution that emerges in an association reaction. If the initial reaction complex, **R**, is efficiently quenched by the environment, the addition reaction of SO_2 to the AA anion is almost isoergonic, with little or no thermodynamic propensity.

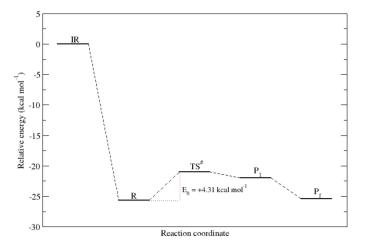


Figure 2. Reaction energies of the **Gly-TS5** path with respect to isolated reactants as computed using ZPE corrected electronic energies.

The energies of the **Gly-TS4** reaction path are reported in Figure 3. This path is hindered by a substantial activation barrier of about 27 kcal/mol that is due to the strain in the 4-member ring that characterizes the transition state. This path is obviously very inefficient, especially in an environment that can quench the initial reactant energy.

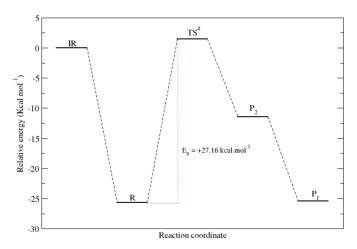


Figure 3. Reaction energies of the **Gly-TS4** path with respect to isolated reactants as computed using ZPE corrected electronic energies.

Molecules **2022**, 27, 3604 5 of 10

The same calculations performed in a solvent model with a dielectric constant of 35.8 (acetonitrile) produced the numbers shown in Figure 4, where we report only the **Gly-TS5** path since the **Gly-TS4** path remains hindered by a barrier of 28.8 kcal/mol. The addition of the solvent has the effect of lowering the energy of the isolated reactants and to reduce the overall enthalpic gain to 14.82 kcal/mol and the corresponding $\Delta_r G$ to only -0.5 kcal/mol. The barrier with respect to the quenched reactants **R** is increased to 7.1 kcal/mol, a value that still allows the reaction to proceed quite efficiently at moderate temperatures.

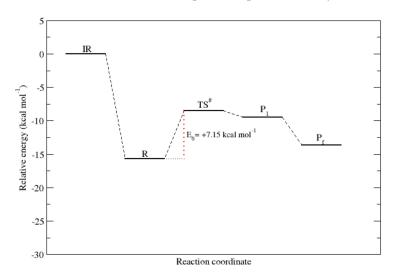


Figure 4. Reaction energies of the **Gly-TS5** path with respect to isolated reactants as computed using ZPE corrected electronic energies in the SMD solvent model.

Notably, the glycinate reaction with SO_2 in a solvent medium becomes slightly endoergic if the pre-reaction complex ${\bf R}$ is sufficiently long-lived to be quenched by the environment. While this reduces the overall efficiency of the incorporation process, it also indicates that the above reaction can be reversible and that the AA anions can serve as a temporary storage of SO_2 .

The final product is characterized by an unusual NH–SO₂⁻ bond that is the sulfur equivalent of the N–C bond in carbamates. The N–S bond is significantly weaker than its N–C counterpart. Its bond distance (from our calculations) is large and is 1.8 Å for all three AA derivatives. The lowest energy dissociation path in vacuo is heterolytic and leads to negative –NH⁻ and neutral SO₂. The adiabatic bond dissociation energies with respect to this fragmentation are 25.4, 22.2, and 24.0 kcal/mol for Gly, Cys, and Lys, respectively. This is a much lower bond energy when compared to that of the C–N bond in carbamates, which is about 100 kcal/mol [45]. In the sulfinic derivative, both the NH group and the SO₂ are negatively charged with roughly half an electron each, as computed from natural orbital populations. The Wiberg–Mayer bond indices of the S–N bond for the three AA derivatives are 0.85, 0.72, and 0.70 for Gly, Cys, and Lys, respectively, again pointing to a weak single bond. The N–S bond can be described by the localized molecular orbital (CLPO) arising from the combination of two optimally paired hybrids [43], where the contribution of the N hybrid is the dominant one, as shown in Figure 5 for the Gly derivative.

Molecules **2022**, 27, 3604 6 of 10

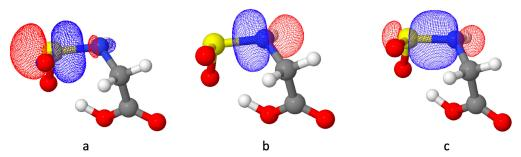


Figure 5. Localized molecular orbitals characterizing the N–S bond in the Gly derivative, P_f . (a,b): Optimized atomic hybrids (LHOs) centered on S and N, respectively. (c): CLPO responsible for the bond, where the LHO centered on N accounts for 0.64% of the linear combination.

3.2. The Cysteinate Reaction

The reaction with a cysteinate anion proceeds substantially in the same way. A first possible path (Cys-TS5) for the reaction with SO₂ requires a 5-member transition state and a proton migration toward the carboxylate group. This path in the gas phase, as in the Gly case, has a low activation barrier of 5.1 kcal/mol, and the $\Delta_r H$ and $\Delta_r G$ are -23.19 and -9.65 kcal/mol, respectively. The same calculation repeated in the SMD model, with the dielectric constant of 9.5 (which is the measured dielectric constant for the [Ch][Cys] IL reported in [46]), yields a $\Delta_r H$ of -14.4 kcal/mol and a $\Delta_r G$ of -1.0 kcal/mol. The reaction paths in vacuo and in solvent are reported in Figure 6, along with the geometries of the stationary points.

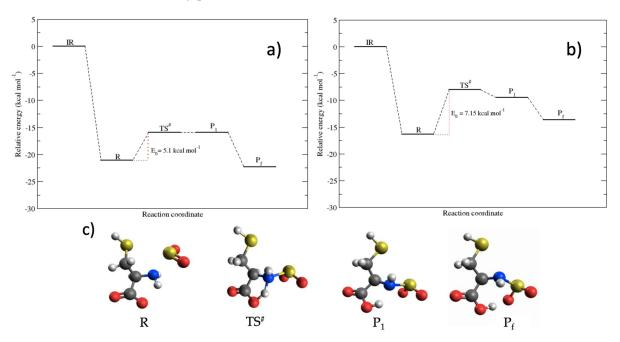


Figure 6. Reaction energies of the **Cys-TS5** path with respect to isolated reactants as computed using ZPE corrected electronic energies. (a): Reaction in the gas phase. (b): Reaction in the SMD solvent model. (c): Optimized geometries in the gas phase of the stationary points along the reaction path.

As we have shown in [47], the cysteinate anion can present itself in an isomeric form, where the proton of the thiol group has migrated onto the carboxylate. The result is that this isomeric form of the AA anion can bind the SO_2 molecule only via the reaction path that requires a proton transfer from the $-NH_2$ group through the highly unstable transition state characterized by a 4-member ring. Needless to say, this path is hindered by a large activation barrier of 27.1 kcal/mol. In addition, the overall reaction free energy becomes positive and equal to 5.8 kcal/mol, thus rendering this reaction channel extremely unlikely to be of any relevance for the pollutant absorption.

Molecules **2022**, 27, 3604 7 of 10

We tried to locate a possible reaction path that involved a proton transfer toward the thiolate group, but none of our attempts were successful. In other words, it appears that the –SH group does not play an active role in the SO₂ absorption processes.

3.3. The Lysinate Reaction

A third set of calculations were repeated on the Lys anion, where it can be argued that the additional basic NH_2 group on the side chain could play a role in the reaction mechanism or even give rise to a bimolecular absorption path, in which both amino groups are converted to sulfinic acids.

The analogous of the **Gly-TS5** and **Cys-TS5** mechanisms is also active for Lys and is reported in terms of energies and structures in Figure 7. The barriers in the gas phase and in the model solvent (with a dielectric constant of 9.8 [46]) are 6.8 and 11.2 kcal/mol, respectively. For the gas phase, the $\Delta_r H$ and $\Delta_r G$ are -26.4 and -11.8 kcal/mol, respectively. These values are reduced to -15.6 and -2.4 kcal/mol in the solvent model.

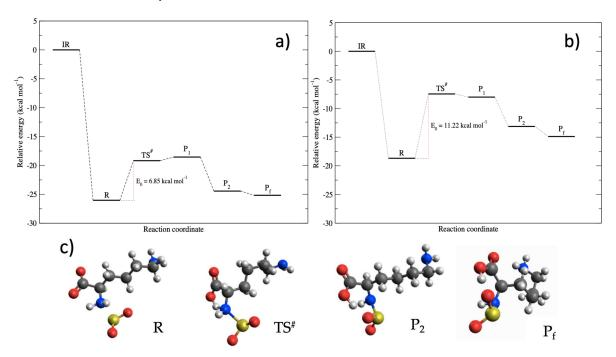


Figure 7. Reaction energies of the **Lys-TS5** path with respect to isolated reactants as computed using zero-point energy-corrected electronic energies. (a): Reaction in the gas phase. (b): Reaction in the SMD solvent model. (c): Optimized geometries in the gas phase of the stationary points along the reaction path. The P_1 product is a high-energy isomer of P_2 .

We have tried to trace a possible reactive path that involved the side chain NH_2 , but this group seems impervious to the SO_2 attack. This is probably due to its higher basicity and to the absence of the carboxylate in β that can activate the reaction. This result, albeit negative, is important because the SO_2 molecule appears less reactive than CO_2 , especially toward the AA side chains. It therefore appears unlikely that a single AA anion would be able to capture more than one SO_2 molecule unless its molecular structure is purposedly engineered by placing more than one "activated" amino group. In comparison, we defer the reader to our study in [20], where we had shown how efficient a bimolecular reaction of the same AA can be when CO_2 is involved.

4. Conclusions

This study attempted to elucidate a possible reaction mechanism based on the chemisorption of SO_2 in biobased ionic liquids, namely, its reaction with the amino group of the AA anion. The model employed here did not account for the problem of SO_2 diffusion in

Molecules **2022**, 27, 3604 8 of 10

the liquid, and instead only focused on the reactive step once the SO_2 had the chance to attack the amino group of the AA anion. Solvation and stabilization due to a dielectric has been nevertheless considered by using an approximate continuum solvent model. This approach, albeit quite simplified, has already been successfully used by us to illustrate the mechanisms at the basis of the quite efficient absorption of CO_2 in these liquids [19,20].

In comparison to CO_2 , where a set of reaction mechanisms were found to be essentially barrierless and strongly exoergic with negative $\Delta_r G$, SO_2 was less reactive towards the AA anions. This reduced reactivity substantially prevents SO_2 from taking advantage of the presence of specific functional side chains, and the only mechanism that is viable is a direct addition of it to the amino group next to the carboxylate, a reactive path that should be common to all AA anions.

The mechanism involves passing through a cyclic transition state, where one of the protons initially belonging to NH_2 is transferred to the carboxylate, neutralizing it. The resulting deprotonated sulfinic acid derivative is the final product. We have tried to find other mechanisms that involve the side chain, but we were unable to find any other efficient route. In contrast with the case of CO_2 , where the slightness or even absence of kinetic barriers makes the reaction extremely efficient, SO_2 appears less prone to chemisorption due to the appearance of non-negligible barriers and to a much less exoergic thermodynamic of the involved reactions. In general, the barrier to the chemisorption reaction appeared to lie in the 7–11 kcal/mol interval, while the reaction free energies were only slightly negative, with values between -0.5 and -2 kcal/mol. The reason for this behavior lies in the relative weakness of the N-S bond when compared to its analogous in carbamates (the result of the CO_2 reaction). The bond tends to break heterolytically, leading to neutral SO_2 , and its dissociation requires only 22-25 kcal/mol. This last aspect, albeit reducing the overall reaction rate, did however indicate a facile reversibility of the absorption reaction, thus pointing to a possible use of these materials as temporary storage for SO_2 .

While in the case of CO_2 the overall absorption process, due to the high rate of the absorption reaction, seemed to be dominated by the rate of diffusion of the molecule in the liquid, for SO_2 , the chemical step is very likely to be much slower (especially at room temperature) and thermodynamically inefficient. This means that the absorption of SO_2 in these liquids can easily be dominated by physisorption, with chemisorption being only a minor factor contributing to their overall intake capacity.

Author Contributions: Conceptualization and writing, E.B.; investigation, V.P., S.R. and A.L.D. All authors have read and agreed to the published version of the manuscript.

Funding: This research received no external funding.

Data Availability Statement: The data presented in this study are available upon reasonable request from the corresponding author.

Conflicts of Interest: The authors declare no conflict of interest.

References

- 1. World Health Organization (Ed.) Air Quality Guidelines: Global Update 2005: Particulate Matter, Ozone, Nitrogen Dioxide, and Sulfur Dioxide; World Health Organization: Copenhagen, Denmark, 2006; ISBN 978-92-890-2192-0.
- 2. Hoesly, R.M.; Smith, S.J.; Feng, L.; Klimont, Z.; Janssens-Maenhout, G.; Pitkanen, T.; Seibert, J.J.; Vu, L.; Andres, R.J.; Bolt, R.M.; et al. Historical (1750–2014) Anthropogenic Emissions of Reactive Gases and Aerosols from the Community Emissions Data System (CEDS). *Geosci. Model Dev.* 2018, 11, 369–408. [CrossRef]
- 3. Chen, S.; Li, Y.; Yao, Q. The Health Costs of the Industrial Leap Forward in China: Evidence from the Sulfur Dioxide Emissions of Coal-Fired Power Stations. *China Econ. Rev.* **2018**, 49, 68–83. [CrossRef]
- 4. Lawrence, G.B.; Hazlett, P.W.; Fernandez, I.J.; Ouimet, R.; Bailey, S.W.; Shortle, W.C.; Smith, K.T.; Antidormi, M.R. Declining Acidic Deposition Begins Reversal of Forest-Soil Acidification in the Northeastern U.S. and Eastern Canada. *Environ. Sci. Technol.* **2015**, *49*, 13103–13111. [CrossRef] [PubMed]
- 5. Kahl, J.S.; Stoddard, J.L.; Haeuber, R.; Paulsen, S.G.; Birnbaum, R.; Deviney, F.A.; Webb, J.R.; DeWalle, D.R.; Sharpe, W.; Driscoll, C.T.; et al. Peer Reviewed: Have U.S. Surface Waters Responded to the 1990 Clean Air Act Amendments? *Environ. Sci. Technol.* 2004, 38, 484A–490A. [CrossRef]

Molecules **2022**, 27, 3604 9 of 10

6. Hansen, B.B.; Kiil, S.; Johnsson, J.E.; Sønder, K.B. Foaming in Wet Flue Gas Desulfurization Plants: The Influence of Particles, Electrolytes, and Buffers. *Ind. Eng. Chem. Res.* **2008**, 47, 3239–3246. [CrossRef]

- 7. Mirdrikvand, M.; Moqadam, S.I.; Kharaghani, A.; Roozbehani, B.; Jadidi, N. Optimization of a Pilot-Scale Amine Scrubber to Remove SO₂: Higher Selectivity and Lower Solvent Consumption. *Chem. Eng. Technol.* **2016**, 39, 246–254. [CrossRef]
- 8. Ren, S.; Hou, Y.; Zhang, K.; Wu, W. Ionic Liquids: Functionalization and Absorption of SO₂. *Green Energy Environ.* **2018**, *3*, 179–190. [CrossRef]
- 9. Bates, E.D.; Mayton, R.D.; Ntai, I.; Davis, J.H. CO₂ Capture by a Task-Specific Ionic Liquid. *J. Am. Chem. Soc.* **2002**, 124, 926–927. [CrossRef]
- 10. Giernoth, R. Task-Specific Ionic Liquids. Angew. Chem. Int. Ed. 2010, 49, 2834–2839. [CrossRef]
- 11. Yan, S.; Han, F.; Hou, Q.; Zhang, S.; Ai, S. Recent Advances in Ionic Liquid-Mediated SO₂ Capture. *Ind. Eng. Chem. Res.* **2019**, *58*, 13804–13818. [CrossRef]
- 12. Rashid, T.U. Ionic Liquids: Innovative Fluids for Sustainable Gas Separation from Industrial Waste Stream. *J. Mol. Liq.* **2021**, 321, 114916. [CrossRef]
- 13. Zeng, S.; Gao, H.; Zhang, X.; Dong, H.; Zhang, X.; Zhang, S. Efficient and Reversible Capture of SO₂ by Pyridinium-Based Ionic Liquids. *Chem. Eng. J.* **2014**, 251, 248–256. [CrossRef]
- 14. Jiang, L.; Mei, K.; Chen, K.; Dao, R.; Li, H.; Wang, C. Design and Prediction for Highly Efficient SO₂ Capture from Flue Gas by Imidazolium Ionic Liquids. *Green Energy Environ.* **2022**, *7*, 130–136. [CrossRef]
- 15. Wang, L.; Zhang, Y.; Liu, Y.; Xie, H.; Xu, Y.; Wei, J. SO₂ Absorption in Pure Ionic Liquids: Solubility and Functionalization. *J. Hazard. Mater.* **2020**, 392, 122504. [CrossRef]
- 16. Mao, F.-F.; Zhou, Y.; Zhu, W.; Sang, X.-Y.; Li, Z.-M.; Tao, D.-J. Synthesis of Guanidinium-Based Poly(Ionic Liquids) with Nonporosity for Highly Efficient SO₂ Capture from Flue Gas. *Ind. Eng. Chem. Res.* **2021**, *60*, 5984–5991. [CrossRef]
- 17. Geng, Z.; Xie, Q.; Fan, Z.; Sun, W.; Zhao, W.; Zhang, J.; Chen, J.; Xu, Y. Investigation of Tertiary Amine-Based PILs for Ideal Efficient SO₂ Capture from CO₂. *J. Environ. Chem. Eng.* **2021**, *9*, 105824. [CrossRef]
- 18. Hou, Y.; Zhang, Q.; Gao, M.; Ren, S.; Wu, W. Absorption and Conversion of SO₂ in Functional Ionic Liquids: Effect of Water on the Claus Reaction. *ACS Omega* **2022**, *7*, 10413–10419. [CrossRef]
- Onofri, S.; Adenusi, H.; Le Donne, A.; Bodo, E. CO₂ Capture in Ionic Liquids Based on Amino Acid Anions With Protic Side Chains: A Computational Assessment of Kinetically Efficient Reaction Mechanisms. ChemistryOpen 2020, 9, 1153–1160. [CrossRef]
- Onofri, S.; Bodo, E. CO₂ Capture in Biocompatible Amino Acid Ionic Liquids: Exploring the Reaction Mechanisms for Bimolecular Absorption Processes. J. Phys. Chem. B 2021, 125, 5611–5619. [CrossRef]
- 21. Hou, X.-D.; Liu, Q.-P.; Smith, T.J.; Li, N.; Zong, M.-H. Evaluation of Toxicity and Biodegradability of Cholinium Amino Acids Ionic Liquids. *PLoS ONE* **2013**, *8*, e59145. [CrossRef]
- 22. Gontrani, L.; Scarpellini, E.; Caminiti, R.; Campetella, M. Bio Ionic Liquids and Water Mixtures: A Structural Study. *RSC Adv.* **2017**, 7, 19338–19344. [CrossRef]
- 23. Gontrani, L. Choline-Amino Acid Ionic Liquids: Past and Recent Achievements about the Structure and Properties of These Really "Green" Chemicals. *Biophys. Rev.* **2018**, *10*, 873–880. [CrossRef]
- 24. Caparica, R.; Júlio, A.; Baby, A.; Araújo, M.; Fernandes, A.; Costa, J.; Santos de Almeida, T. Choline-Amino Acid Ionic Liquids as Green Functional Excipients to Enhance Drug Solubility. *Pharmaceutics* **2018**, *10*, 288. [CrossRef] [PubMed]
- 25. Le Donne, A.; Adenusi, H.; Porcelli, F.; Bodo, E. Structural Features of Cholinium Based Protic Ionic Liquids through Molecular Dynamics. *J. Phys. Chem. B* **2019**, 123, 5568–5576. [CrossRef] [PubMed]
- 26. Chen, X.; Luo, X.; Li, J.; Qiu, R.; Lin, J. Cooperative CO₂ Absorption by Amino Acid-Based Ionic Liquids with Balanced Dual Sites. *RSC Adv.* **2020**, *10*, 7751–7757. [CrossRef] [PubMed]
- 27. Bodo, E. Modelling Biocompatible Ionic Liquids Based on Organic Acids and Amino Acids: Challenges for Computational Models and Future Perspectives. *Org. Biomol. Chem.* **2021**, *19*, 4002–4013. [CrossRef] [PubMed]
- 28. Dhattarwal, H.S.; Kashyap, H.K. Unique and Generic Structural Features of Cholinium Amino Acid-Based Biocompatible Ionic Liquids. *Phys. Chem. Phys.* **2021**, 23, 10662–10669. [CrossRef]
- 29. Bodo, E. Perspectives in the Computational Modeling of New Generation, Biocompatible Ionic Liquids. *J. Phys. Chem. B* **2022**, *126*, 3–13. [CrossRef]
- 30. Hussain, M.A.; Soujanya, Y.; Sastry, G.N. Evaluating the Efficacy of Amino Acids as CO₂ Capturing Agents: A First Principles Investigation. *Environ. Sci. Technol.* **2011**, *45*, 8582–8588. [CrossRef]
- 31. Bhattacharyya, S.; Shah, F.U. Ether Functionalized Choline Tethered Amino Acid Ionic Liquids for Enhanced CO₂ Capture. *ACS Sustain. Chem. Eng.* **2016**, *4*, 5441–5449. [CrossRef]
- 32. Firaha, D.S.; Kirchner, B. Tuning the Carbon Dioxide Absorption in Amino Acid Ionic Liquids. *ChemSusChem* **2016**, *9*, 1591–1599. [CrossRef]
- 33. Chen, F.-F.; Huang, K.; Zhou, Y.; Tian, Z.-Q.; Zhu, X.; Tao, D.-J.; Jiang, D.; Dai, S. Multi-Molar Absorption of CO₂ by the Activation of Carboxylate Groups in Amino Acid Ionic Liquids. *Angew. Chem. Int. Ed.* **2016**, *55*, 7166–7170. [CrossRef]
- 34. Chen, K.; Wang, Y.; Yao, J.; Li, H. Equilibrium in Protic Ionic Liquids: The Degree of Proton Transfer and Thermodynamic Properties. *J. Phys. Chem. B* **2018**, 122, 309–315. [CrossRef]
- 35. Latini, G.; Signorile, M.; Crocellà, V.; Bocchini, S.; Pirri, C.F.; Bordiga, S. Unraveling the CO₂ Reaction Mechanism in Bio-Based Amino-Acid Ionic Liquids by Operando ATR-IR Spectroscopy. *Catal. Today* **2019**, *336*, 148–160. [CrossRef]

Molecules **2022**, 27, 3604 10 of 10

36. Davarpanah, E.; Hernández, S.; Latini, G.; Pirri, C.F.; Bocchini, S. Enhanced CO₂ Absorption in Organic Solutions of Biobased Ionic Liquids. *Adv. Sustain. Syst.* **2020**, *4*, 1900067. [CrossRef]

- 37. Meng, X.; Wang, J.; Jiang, H.; Shi, X.; Hu, Y. 2-Ethyl-4-Methylimidazolium Alaninate Ionic Liquid: Properties and Mechanism of SO₂ Absorption. *Energy Fuels* **2017**, *31*, 2996–3001. [CrossRef]
- 38. Wang, H.; Wu, P.; Li, C.; Zhang, J.; Deng, R. Reversible and Efficient Absorption of SO₂ with Natural Amino Acid Aqueous Solutions: Performance and Mechanism. *ACS Sustain. Chem. Eng.* **2022**, *10*, 4451–4461. [CrossRef]
- 39. Wu, C.; Lü, R.; Gates, I.D. Computational Study on the Absorption Mechanisms of SO₂ by Ionic Liquids. *ChemistrySelect* **2018**, *3*, 4330–4338. [CrossRef]
- Shaikh, A.R.; Ashraf, M.; AlMayef, T.; Chawla, M.; Poater, A.; Cavallo, L. Amino Acid Ionic Liquids as Potential Candidates for CO₂ Capture: Combined Density Functional Theory and Molecular Dynamics Simulations. *Chem. Phys. Lett.* 2020, 745, 137239.
 [CrossRef]
- 41. Frisch, M.J.; Trucks, G.W.; Schlegel, H.B.; Scuseria, G.E.; Robb, M.A.; Cheeseman, J.R.; Scalmani, G.; Barone, V.; Petersson, G.A.; Nakatsuji, H.; et al. *Gaussian 16 Rev. C.01*; Gaussian, Inc.: Wallingford, CT, USA, 2016.
- 42. Grimme, S.; Antony, J.; Ehrlich, S.; Krieg, H. A Consistent and Accurate Ab Initio Parametrization of Density Functional Dispersion Correction (DFT-D) for the 94 Elements H-Pu. *J. Chem. Phys.* **2010**, *132*, 154104. [CrossRef]
- 43. Nikolaienko, T.Y.; Bulavin, L.A. Localized Orbitals for Optimal Decomposition of Molecular Properties. *Int. J. Quantum Chem.* **2019**, *119*, e25798. [CrossRef]
- 44. Marenich, A.V.; Cramer, C.J.; Truhlar, D.G. Universal Solvation Model Based on Solute Electron Density and on a Continuum Model of the Solvent Defined by the Bulk Dielectric Constant and Atomic Surface Tensions. *J. Phys. Chem. B* **2009**, *113*, 6378–6396. [CrossRef]
- 45. Kaur, R.P.; Singh, H. Effect of Cyclization on Bond Dissociation Enthalpies, Acidities and Proton Affinities of Carbamate Molecules: A Theoretical Study. *Results Chem.* **2019**, *1*, 100003. [CrossRef]
- 46. Bennett, E.L.; Song, C.; Huang, Y.; Xiao, J. Measured Relative Complex Permittivities for Multiple Series of Ionic Liquids. *J. Mol. Liq.* **2019**, 294, 111571. [CrossRef]
- 47. Le Donne, A.; Bodo, E. Isomerization Patterns and Proton Transfer in Ionic Liquids Constituents as Probed by Ab-Initio Computation. *J. Mol. Liq.* **2018**, 249, 1075–1082. [CrossRef]