



Article

# Thermodynamic Solubility Profile of Temozolomide in Different Commonly Used Pharmaceutical Solvents

Abdul Ahad <sup>1,\*</sup>, Faiyaz Shakeel <sup>1</sup>, Mohammad Raish <sup>1</sup>, Ajaz Ahmad <sup>2</sup>, Yousef A. Bin Jardan <sup>1</sup>, Fahad I. Al-Jenoobi <sup>1</sup> and Abdullah M. Al-Mohizea <sup>1</sup>

- Department of Pharmaceutics, College of Pharmacy, King Saud University, Riyadh 11451, Saudi Arabia; fsahmad@ksu.edu.sa (F.S.); mraish@ksu.edu.sa (M.R.); ybinjardan@ksu.edu.sa (Y.A.B.J.); aljenobi@ksu.edu.sa (F.I.A.-J.); amohizea@ksu.edu.sa (A.M.A.-M.)
- Department of Clinical Pharmacy, College of Pharmacy, King Saud University, Riyadh 11451, Saudi Arabia; aajaz@ksu.edu.sa
- \* Correspondence: aahad@ksu.edu.sa

**Abstract:** The solubility parameters, and solution thermodynamics of temozolomide (TMZ) in 10 frequently used solvents were examined at five different temperatures. The maximum mole fraction solubility of TMZ was ascertained in dimethyl sulfoxide  $(1.35 \times 10^{-2})$ , followed by that in polyethylene glycol- $(4.32 \times 10^{-3})$  > Transcutol®  $(2.89 \times 10^{-3})$  > ethylene glycol  $(1.64 \times 10^{-3})$  > propylene glycol  $(1.47 \times 10^{-3})$  >  $(7.70 \times 10^{-4})$  > ethyl acetate  $(5.44 \times 10^{-4})$  > ethanol  $(1.80 \times 10^{-4})$  > isopropyl alcohol  $(1.32 \times 10^{-4})$  > 1-butanol  $(1.07 \times 10^{-4})$  at 323.2 K. An analogous pattern was also observed for the other investigated temperatures. The quantitated TMZ solubility values were regressed using Apelblat and Van't Hoff models and showed overall deviances of 0.96% and 1.33%, respectively. Apparent thermodynamic analysis indicated endothermic, spontaneous, and entropy-driven dissolution of TMZ in all solvents. TMZ solubility data may help to formulate dosage forms, recrystallize, purify, and extract/separate TMZ.

Keywords: Apelblat and Van't Hoff models; solubility; solution thermodynamics; temozolomide



Citation: Ahad, A.; Shakeel, F.; Raish, M.; Ahmad, A.; Bin Jardan, Y.A.; Al-Jenoobi, F.I.; Al-Mohizea, A.M. Thermodynamic Solubility Profile of Temozolomide in Different Commonly Used Pharmaceutical Solvents. *Molecules* 2022, 27, 1437. https://doi.org/10.3390/molecules27041437

Academic Editor: William E. Acree, Jr.

Received: 23 December 2021 Accepted: 16 February 2022 Published: 21 February 2022

**Publisher's Note:** MDPI stays neutral with regard to jurisdictional claims in published maps and institutional affiliations.



Copyright: © 2022 by the authors. Licensee MDPI, Basel, Switzerland. This article is an open access article distributed under the terms and conditions of the Creative Commons Attribution (CC BY) license (https://creativecommons.org/licenses/by/4.0/).

## 1. Introduction

Temozolomide (TMZ; CAS number: 85622-93-1; molar mass:  $194.15 \text{ g mol}^{-1}$ ; molecular formula:  $C_6H_6N_6O_2$ ; Figure 1) is indicated in brain tumors such as glioblastoma and malignant glioma as an oral adjuvant chemotherapy agent [1–3]. TMZ is usually prescribed by practitioners because of its comparatively exceptional cytotoxic characteristics for cancer cells [4]. TMZ is a prodrug and its metabolite alkylates nucleophiles (i.e., DNA) and induces cell death [5]. The speedy hydrolysis and poor solubility of the drug contributes to a lower biological half-life, and its deficient biodistribution restricts the anticancer activity through ordinary remedial treatment and results in non-specificity with an increased dose and multiple dosing [6,7].

Many approaches for the delivery of TMZ, including complexation [8], niosomes [6], solid lipid nanoparticles [9] lipid-based nanoparticles [1], nanomicelles [10], and chitosan engineered PAMAM dendrimers, [11] have previously been described for the augmentation of drug dissolution and bioavailability. The solubility of TMZ in  $H_2O$  (2–4 mg/mL) and ethanol (EtOH, 0.4–0.6 mg/mL) is reported elsewhere [12]; however, the solubility of TMZ in solvents such as Transcutol (TC), propylene glycol (PG), isopropyl alcohol (IPA), ethylene glycol (EG), polyethylene glycol-400 (PEG-400), 1-butanol (1-BuOH), dimethyl sulfoxide (DMSO), and ethyl acetate (EA) has not been described thus far.

Thus, the objective of the current study was to determine the solubility of TMZ in 10 commonly used solvents ( $H_2O$ , EtOH, IPA, EG, PG, PEG-400, TC, 1-BuOH, DMSO, and EA) at five different temperatures (298.2 K, 303.2 K, 308.2 K, 313.2 K, and 323.2 K) at atmospheric pressure. The studied temperature range from "T = 298.2 K to 323.15 K"

Molecules **2022**, 27, 1437 2 of 11

and interval of  $5.0 \, \text{K}$  or  $10.0 \, \text{K}$  were selected randomly in such a way that the maximum evaluated temperature, i.e., " $T = 323.2 \, \text{K}$ ," should not exceed the melting temperature of TMZ nor the boiling points of the studied solvents. The melting temperature of TMZ was determined to be  $474.8 \, \text{K}$  using thermal analysis. The maximum investigated temperature, " $T = 323.2 \, \text{K}$ , was much lower than the melting temperature of TMZ and the boiling temperatures of the studied solvents. As a result, the above temperature range was selected in this study. Solubility data were further utilized for apparent thermodynamic calculation using the equations described by Van't Hoff and Krug et al. [13–15].

Figure 1. The chemical structure of temozolomide.

#### 2. Materials and Methods

#### 2.1. Materials

A list of materials and a table for materials is included in the Supplementary File (Table S1).

## 2.2. Methods

## 2.2.1. TMZ Analysis

TMZ analysis was performed using a "HPLC system fitted with an SPD 20A UV/VIS detector (Shimadzu, Tokyo, Japan)" set at 330 nm. Methanol and 0.5% acetic acid (20:80, v/v) were pumped at a flow rate of 1 mL/min as the mobile phase. A "Nucleodur<sup>®</sup> ( $C_{18}$ , 5  $\mu$ m, 150  $\times$  4.6 mm; Macherey-Nagal, Düren, Germany)" HPLC column was used as the stationary phase and was maintained at room temperature [16].

## 2.2.2. Assessment of TMZ by DSC, TGA, and PXRD

DSC, TGA, and PXRD analyses were carried out for the evaluation of the pure TMZ and equilibrated TMZ samples acquired from the bottom phase of the solubility sample in water [17,18]. DSC and TGA characterization of TMZ and its equilibrated sample from water were evaluated using the "DSC 8000 (Perkin Elmer, Shelton, CT, USA)" and "Pyris 1 TGA analyser (Perkin Elmer, Shelton, CT, USA)" respectively, in the temperature range from 323.2 K to 573.2 K. PXRD analysis was performed using the "Ultima IV Diffractometer (Rigaku Inc. Tokyo, Japan)", and both TMZ and its equilibrated sample were analyzed from the 3° to 80° 2-theta range.

#### 2.2.3. Assessment of Solubility of TMZ

The static equilibrium method was utilized for the assessment of TMZ mole fraction solubility in commonly used solvents, namely, "H<sub>2</sub>O, EtOH, IPA, EG, PG, PEG-400, TC, 1-BuOH, DMSO, and EA" at five different temperatures, ranging from "298.2 K to

Molecules **2022**, 27, 1437 3 of 11

323.2 K" [19]. In the experiment, TMZ was added in surplus to known measures of each solvent; the mixture was vortexed strongly, and the samples were moved to a shaking water bath and maintained at 100 rpm for 72 h. Subsequently, every sample was drawn from the shaker bath and kept undisturbed for 1 day so that all the floating drug particles settled at the bottom of the vials [13,14]. Then, the supernatant from each sample was carefully removed and analyzed for drug content using the HPLC method [16]. Next, the TMZ solubility ( $x_e$ ) in the mole fraction in each solvent was assessed using Equation (1) [20]:

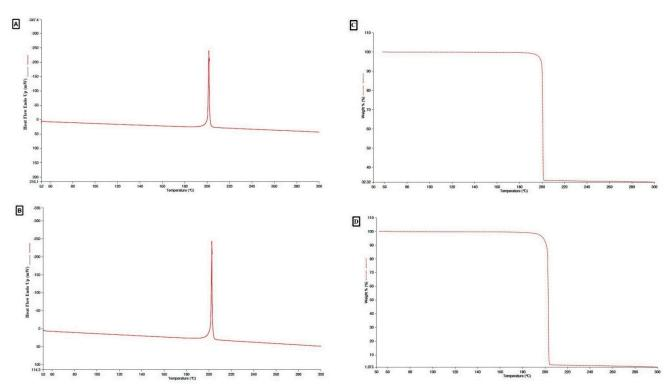
$$x_{\rm e} = \frac{m_1/M_1}{m_1/M_1 + m_2/M_2} \tag{1}$$

where  $m_1$  and  $m_2$  are the masses of pure TMZ and the solvent (g) and  $M_1$  and  $M_2$  are the molar masses of TMZ and the solvent (g mol<sup>-1</sup>), respectively.

#### 3. Results and Discussion

## 3.1. DSC, TGA, and PXRD of TMZ

The probable translation of TMZ after equilibrium can be identified by evaluating the solid state of TMZ in its pure and equilibrated forms. In DSC analysis, sharp exothermic signals were observed for TMZ and the equilibrated sample at the fusion temperatures ( $T_{\rm fus}$ ) of 474.8 K and 475.7 K, respectively. A fusion enthalpy ( $\Delta H_{\rm fus}$ ) of -107.05 kJ mol $^{-1}$  and a  $\Delta H_{\rm fus}$  value of -110.85 kJ mol $^{-1}$  were observed for the pure and equilibrated TMZ samples, respectively (Figure 2A,B).



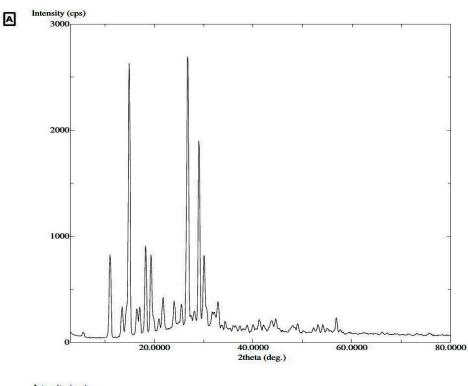
**Figure 2.** DSC curve of **(A)** TMZ, **(B)** TMZ equilibrated sample retrieved from  $H_2O$  and TGA curve of **(C)** TMZ, **(D)** TMZ equilibrated sample retrieved from  $H_2O$ .

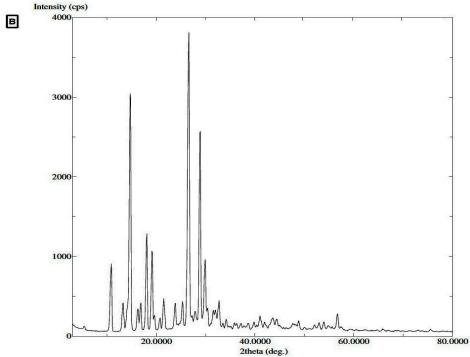
The  $T_{\rm fus}$  and  $\Delta H_{\rm fus}$  for both pure TMZ and the equilibrated sample corresponded with each other, reflecting that TMZ was in the pure crystalline form [8] without any alteration to the amorphous or polymorphic form after equilibrium. The  $T_{\rm fus}$  of 474.8 K for pure TMZ detected in the current study is consistent with the previously reported value of 482.2 K [8,21].

In addition, the DSC analysis results were further confirmed by the TGA analysis data. Pure TMZ and the equilibrated sample exhibited mass loss at approximately 473.13 K

Molecules **2022**, 27, 1437 4 of 11

and 475.22 K, respectively (Figure 2C,D). Results for both the samples demonstrated that TGA signals for pure TMZ and the equilibrated sample were analogous to each other. The above results were further supported by the PXRD spectra; both the pure TMZ and the equilibrated sample showed analogous specific signals at various 2-theta values revealing the crystalline structure of pure TMZ and the equilibrated sample of TMZ from water (Figure 3A,B).





**Figure 3.** PXRD spectra of **(A)** TMZ, **(B)** TMZ equilibrated sample retrieved from H<sub>2</sub>O.

Molecules **2022**, 27, 1437 5 of 11

#### 3.2. Experimental Solubility of TMZ

The  $x_{\rm e}$  values of TMZ solubility in the 10 different investigated solvents are presented in Table 1. The data revealed that the maximum mole fraction solubility of TMZ was ascertained in DMSO (1.35 × 10<sup>-2</sup>), > PEG-400 (3.32 × 10<sup>-3</sup>), > TC (2.89 × 10<sup>-3</sup>), > EG (1.64 × 10<sup>-3</sup>), > PG (1.47 × 10<sup>-3</sup>), > H<sub>2</sub>O (7.70 × 10<sup>-4</sup>), > EA (5.44 × 10<sup>-4</sup>), > EtOH (1.80 × 10<sup>-4</sup>), > IPA (1.32 × 10<sup>-4</sup>), > 1-BuOH (1.07 × 10<sup>-4</sup>) at T = 323.2 K (Table 1).

**Table 1.** Experimental solubilities ( $x_e$ ) of TMZ in mole fraction in different solvents (S) at "T = 298.2 K to 323.2 K" and "p = 0.1 MPa" <sup>a</sup> (values in parentheses are standard deviations).

S	$x_{\mathbf{e}}$					
5	T = 298.2  K	T = 303.2  K	T = 308.2  K	T = 313.2  K	T = 323.2  K	
H <sub>2</sub> 0	$3.90 \times 10^{-4} (0.03)$	$4.41 \times 10^{-4} (0.04)$	$5.10 \times 10^{-4} (0.02)$	$5.93 \times 10^{-4} (0.05)$	$7.70 \times 10^{-4} (0.04)$	
EtOH	$8.19 \times 10^{-5} (0.02)$	$9.61 \times 10^{-5} (0.03)$	$1.13 \times 10^{-4} \ (0.05)$	$1.32 \times 10^{-4} \ (0.04)$	$1.80 \times 10^{-4} \ (0.06)$	
IPA	$4.46 \times 10^{-5} (0.03)$	$5.70 \times 10^{-5} (0.02)$	$7.27 \times 10^{-5} (0.04)$	$9.13 \times 10^{-5} (0.05)$	$1.32 \times 10^{-4} (0.06)$	
EG	$7.99 \times 10^{-4} (0.05)$	$8.94 \times 10^{-4} (0.06)$	$1.05 \times 10^{-3} \ (0.05)$	$1.21 \times 10^{-3} (0.07)$	$1.64 \times 10^{-3} \ (0.05)$	
PG	$7.83 \times 10^{-4} (0.04)$	$8.61 \times 10^{-4} (0.02)$	$9.98 \times 10^{-4} (0.03)$	$1.14 \times 10^{-3} \ (0.06)$	$1.47 \times 10^{-3} \ (0.07)$	
PEG-400	$1.73 \times 10^{-3} (0.06)$	$1.93 \times 10^{-3} (0.04)$	$2.26 \times 10^{-3} (0.05)$	$2.60 \times 10^{-3} (0.06)$	$3.32 \times 10^{-3} (0.08)$	
TC	$1.45 \times 10^{-3} (0.05)$	$1.62 \times 10^{-3} (0.04)$	$1.90 \times 10^{-3} (0.06)$	$2.21 \times 10^{-3} (0.05)$	$2.89 \times 10^{-3} (0.06)$	
1-BuOH	$3.82 \times 10^{-5} (0.02)$	$4.58 \times 10^{-5} (0.03)$	$5.73 \times 10^{-5} (0.02)$	$7.25 \times 10^{-5} (0.04)$	$1.07 \times 10^{-4} \ (0.05)$	
EA	$2.36 \times 10^{-4} (0.04)$	$2.81 \times 10^{-4} (0.05)$	$3.40 \times 10^{-4} (0.04)$	$3.95 \times 10^{-4} (0.03)$	$5.44 \times 10^{-4} (0.02)$	
DMSO	$4.97 \times 10^{-3} \ (0.06)$	$6.20 \times 10^{-3} \ (0.05)$	$7.59 \times 10^{-3} (0.07)$	$9.57 \times 10^{-3} \ (0.08)$	$1.35 \times 10^{-2} \ (0.09)$	

<sup>&</sup>lt;sup>a</sup> The standard uncertainties u are u(T) = 0.20 K, u(p) = 0.003 MPa and  $u_r(x_e) = 1.60\%$ .

The mole fraction solubility of TMZ was noticeably more prominent in DMSO, PEG-400, TC, EG, PG, H<sub>2</sub>O, and EA than in the other solvents considered. The  $x_e$  values of TMZ were much higher in PG than its  $x_e$  values in IPA. The Hansen solubility parameter ( $\delta$ ) of TMZ (30.30 MPa<sup>1/2</sup>) was closer to the  $\delta$  value of PG (29.20 MPa<sup>1/2</sup>) than to the Hansen solubility parameter of IPA (22.30 MPa<sup>1/2</sup>). As a result, the  $x_e$  values of TMZ were much higher in PG than in IPA. The  $x_e$  values of TMZ were higher in H<sub>2</sub>O than in EtOH owing to the lower polarity of ethanol [22]. Thus, TMZ was greatly soluble in DMSO; soluble in PEG-400, TC, EG, and PG; soluble to some extent in H<sub>2</sub>O, EA, and EtOH; and poorly soluble in IPA and 1-BuOH.

#### 3.3. Assessment of the Hansen Solubility Parameter

The assessment of the Hansen solubility parameter ( $\delta$ ) for TMZ and the other investigated solvents was calculated utilizing Equation (2) [23–25]:

$$\delta^2 = \delta_d^2 + \delta_p^2 + \delta_h^2 \tag{2}$$

where  $\delta_d$ ,  $\delta_p$ , and  $\delta_h$  symbolize dispersion, polarity, and hydrogen-bonding parameters for Hansen solubility, respectively.

"HSPiP (version 4.1.07, Louisville, KY, USA)" was utilized to determine the values of these parameters ( $\delta$ ,  $\delta_d$ ,  $\delta_p$ , and  $\delta_h$ ) (Table S2). The TMZ  $\delta$  value has not been described elsewhere. Nevertheless, the Hildebrand solubility parameter ( $\delta_1$ ) for several solvents has been described [26]. The comparison between  $\delta$  and  $\delta_1$  is shown in Table S2. The calculated  $\delta$  values for the analyzed solvents, for instance "H<sub>2</sub>O, EtOH, EG, PG, TC, IPA, 1-BuOH, and EA", were found to be considerably near the stated  $\delta_1$  values. However, the calculated  $\delta$  values for PEG-400 and DMSO differed to some extent from the described  $\delta_1$  values [26]. The  $\delta$  value for TMZ was calculated as 30.30 MPa<sup>1/2</sup>, indicating that TMZ possesses moderate polarity (Table S2). The  $\delta$  value for TMZ in DMSO was calculated as 23.60 MPa<sup>1/2</sup>. Moreover, the  $\delta$  value of TMZ was found to be closer to those of pure EG ( $\delta$  value 31.60) and PG ( $\delta$  value 29.20), indicating the maximum solubility of TMZ in these solvents, as per the Hansen solubility parameter.

Molecules **2022**, 27, 1437 6 of 11

## 3.4. Correlation of the $x_e$ Values of TMZ

The TMZ  $x_e$  values were correlated using Apelblat and Van't Hoff models. Equation (3) was employed to calculate the Apelblat model solubility ( $x^{Apl}$ ) values of TMZ [27,28]:

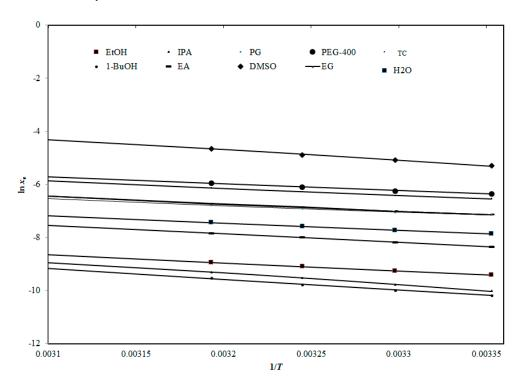
$$\ln x^{\text{Apl}} = A + \frac{B}{T} + C \ln(T) \tag{3}$$

where Apelblat model factors represented by A, B, and C were assessed using nonlinear multivariate regression analysis of the  $x_e$  data of TMZ presented in Table 1 [29].

The TMZ  $x_e$  values were interconnected with the TMZ  $x^{Apl}$  values and evaluated in terms of root mean square deviations (*RMSD*) as well as  $R^2$  values. The *RMSD* for TMZ was estimated using Equation (4) [29]:

$$RMSD = \left[\frac{1}{N} \sum_{i=1}^{N} \left(\frac{x^{\text{Apl}} - x_{\text{e}}}{x_{\text{e}}}\right)^{2}\right]^{\frac{1}{2}}$$
(4)

where N is the number of experimental temperature points. The graphical correlation between the logarithm  $x_{\rm e}$  (ln  $x_{\rm e}$ ) and ln  $x^{\rm Apl}$  values of TMZ in each solvent as a function of 1/T is shown in Figure 4, revealing the interrelation between the ln  $x_{\rm e}$  and ln  $x^{\rm Apl}$  TMZ values in every examined solvent.



**Figure 4.** Correlation of  $\ln x_e$  values of TMZ with "Apelblat model" in every solvent examined in the current study as a function of 1/T; symbols represent the experimental solubilities of TMZ and solid lines represent the solubilities of TMZ estimated by "Apelblat model".

The maximal RMSD value for TMZ was observed for 1-BuOH (1.38%) and the lowest was for ethanol (0.22%) (Table 2). Furthermore, the  $R^2$  values of TMZ in the investigated solvents were observed to be in the range of 0.9973–0.9999 (Table 2). The RMSD and  $R^2$  values revealed a good correlation of the  $x_{\rm e}$  values of TMZ with the Apelblat model.

Molecules **2022**, 27, 1437 7 of 11

S	A	В	С	$R^2$	RMSD (%)	Overall RMSD (%)
H <sub>2</sub> O	-96.198 (2.2100)	1822.4 (11.123)	14.432 (0.82120)	0.9990	0.74	
EtOH	-117.90(2.3210)	2428.3 (14.421)	17.613 (0.92120)	0.9999	0.22	
PG	-252.63(3.5301)	9229.5 (42.630)	37.651 (1.1802)	0.9983	1.16	
PEG-400	-60.439(1.8203)	327.96 (6.6130)	9.2970 (0.7150)	0.9973	1.19	
TC	-174.04(3.3420)	5427.5 (32.411)	26.202 (1.0501)	0.9983	1.17	0.96
EG	-334.82(4.6401)	12741 (64.402)	50.012 (1.9801)	0.9991	0.99	
IPA	408.58 (6.7104)	-22884 (91.420)	-60.002(2.0201)	0.9997	0.93	
1-BuOH	-132.74(3.2308)	2236.8 (13.802)	20.194 (1.0020)	0.9984	1.38	
EA	59.685 (1.3002)	-5864.4(36.420)	-8.4900 (0.56020)	0.9994	0.62	
DMSO	255.77 (3.8502)	-15330 (72.410)	-36.800(1.9200)	0.9993	1.20	

**Table 2.** Results of Apelblat model in terms of model parameters (A, B and C),  $R^2$  and % RMSD values for TMZ in various solvents (S) (values in parentheses are standard deviations).

Equation (5) was employed to calculate the Van't Hoff model solubility ( $x^{\text{Van't}}$ ) of TMZ [22].

$$\ln x^{\text{Van't}} = a + \frac{b}{T} \tag{5}$$

where a and b are the model parameters of the Van't Hoff model that are described by the schematization of the values of  $\ln x_e$  of TMZ as a function of 1/T. The  $x_e$  values of TMZ were interrelated using the  $x^{\text{Van't}}$  values of TMZ in terms of RMSD and  $R^2$  values, and the relation between the  $\ln x_e$  and  $\ln x^{\text{Van't}}$  values of TMZ in each solvent was calculated as a function of 1/T (Figure S1).

The data of Van't Hoff correlation are shown in Table 3. The maximal RMSD value for TMZ was observed for IPA (1.90%) and the lowest was for EtOH (0.48%). The  $R^2$  values for TMZ in the examined solvents were in the range of 0.9957–0.9996. The assessed RMSD and  $R^2$  values indicated a good correlation for the  $x_e$  values of TMZ by the Van't Hoff model.

<b>Table 3.</b> Results of Van't Hoff model in terms of model parameters ( $a$ and $b$ ), $R^2$ and % RMSD values
for TMZ in various solvents (S) (values in parentheses are standard deviations).

S	а	b	$R^2$	RMSD (%)	Overall RMSD (%)
H <sub>2</sub> 0	1.0626 (0.04010)	-2661.5 (16.322)	0.9986	0.92	
EtOH	0.79120 (0.02020)	-3044.1 (19.120)	0.9996	0.48	
PG	1.1262 (0.05000)	-2474.9(13.410)	0.9958	1.54	
PEG-400	2.2140 (0.08105)	-2559.5(14.830)	0.9972	1.28	
TC	2.5542 (0.09600)	-2716.4 (21.201)	0.9973	1.36	1.33
EG	2.2560 (0.09401)	-2806.6 (24.091)	0.9957	1.72	
IPA	4.1474 (0.21000)	-4219.7 (33.202)	0.9979	1.90	
1-BuOH	3.3438 (0.02200)	-4036.7(31.403)	0.9981	1.61	
EA	2.4479 (0.18040)	-3219.8 (28.530)	0.9994	0.99	
DMSO	7.7170 (0.89401)	-3881.2 (31.640)	0.9985	1.52	

# 3.5. Apparent Thermodynamic Analysis

The dissolution feature of TMZ in the examined solvents was evaluated using the experimental solubility data of TMZ in apparent thermodynamic analysis. For this analysis, different apparent standard thermodynamic parameters, for instance,  $\Delta_{\rm sol}H^0$  (the apparent standard dissolution enthalpy),  $\Delta_{\rm sol}G^0$  (the apparent standard Gibbs free energy), and  $\Delta_{\rm sol}S^0$  (the apparent standard dissolution entropy) for TMZ dissolution, were evaluated using the Van't Hoff and Krug et al. analysis methods [30]. The  $\Delta_{\rm sol}H^0$  values for TMZ

Molecules **2022**, 27, 1437 8 of 11

dissolution in the examined solvents were projected at the mean harmonic temperature ( $T_{\rm hm}$ ) of 308.96 K by implementing Van't Hoff analysis as described in Equation (6) [31,32]:

$$\left(\frac{\partial \ln x_{\rm e}}{\partial \left(\frac{1}{T} - \frac{1}{T_{\rm hm}}\right)}\right)_{P} = -\frac{\Delta_{\rm sol} H^{0}}{R} \tag{6}$$

The Van't Hoff plots for the dissolution characteristic of TMZ in the examined solvents were in the form of linear plots, representing  $R^2$  values in the range from 0.9955 to 0.9995 (Figure S2).

The Krug et al. analysis was performed at  $T_{\rm hm}$  = 308.96 K to evaluate the  $\Delta_{\rm sol}G^0$  values to determine the dissolution behavior of TMZ using Equation (7) [32].

$$\Delta_{\rm sol}G^0 = -RT_{\rm hm} \times {\rm intercept} \tag{7}$$

The intercept value for TMZ in each examined solvent was ascertained from the Van't Hoff plots displayed in Figure S2.

Furthermore, the Van't Hoff and Krug et al. analytical approaches (Equation (8)) were utilized to calculate the values of  $\Delta_{sol}S^0$ , which reveal the dissolution characteristics of TMZ [30–32].

$$S^0 = \frac{\Delta_{\text{sol}} H^0 - \Delta_{\text{sol}} G^0}{T_{\text{hm}}} \tag{8}$$

The data of apparent thermodynamic analysis for TMZ dissolution are presented in Table 4. The  $\Delta_{sol}H^0$  values for TMZ dissolution in the examined solvents were found to be positive values and within the range from 20.55 kJ mol $^{-1}$  to 35.04 kJ mol $^{-1}$ . The maximum  $\Delta_{sol}H^0$  value for TMZ dissolution was observed in IPA (35.04 kJ mol $^{-1}$ ), followed by that in 1-BuOH, EtOH, DMSO, EA, EG, TC, H $_2$ O, and PEG-400, and the minimum was observed in PG (20.55 kJ mol $^{-1}$ ).

**Table 4.** Results of "apparent thermodynamic analysis" in terms of  $\Delta_{sol}H^0$ ,  $\Delta_{sol}G^0$ ,  $\Delta_{sol}S^0$  and  $R^2$  values for TMZ in various solvents (*S*) <sup>b</sup>.

S	$\Delta_{ m sol} H^0/{ m kJ~mol^{-1}}$	$\Delta_{ m sol} G^0/{ m kJ~mol^{-1}}$	$\Delta_{ m sol} S^0$ /J $ m mol^{-1}~K^{-1}$	$R^2$
$H_{2}0$	22.10 (0.7400)	19.39 (0.5801)	8.748 (0.1001)	0.9985
EtOH	32.76 (1.710)	23.17 (0.8001)	31.01 (1.020)	0.9995
PG	20.55 (0.6501)	17.68 (0.3800)	9.279 (0.1200)	0.9957
PEG-400	21.55 (0.6700)	15.59 (0.3400)	18.32 (0.2500)	0.9971
TC	22.55 (0.7810)	16.02 (0.3600)	21.14 (0.5700)	0.9971
EG	23.30 (0.8100)	17.54 (0.3900)	18.66 (0.5200)	0.9955
IPA	35.04 (1.810)	24.43 (0.91703)	34.35 (0.9202)	0.9980
1-BuOH	33.52 (1.710)	24.97 (0.8800)	27.66 (0.8100)	0.9980
EA	26.74 (0.9300)	20.48 (0.7501	20.25 (0.6400)	0.9994
DMSO	32.23 (1.410)	12.44 (0.2200)	64.03 (1.920)	0.9985

<sup>&</sup>lt;sup>b</sup> The relative uncertainties are  $u(\Delta_{\text{sol}}H^0) = 0.21 \text{ kJ mol}^{-1}$ ,  $u(\Delta_{\text{sol}}G^0) = 0.21 \text{ kJ mol}^{-1}$  and  $u(\Delta_{\text{sol}}S^0) = 0.62 \text{ I mol}^{-1} \text{ K}^{-1}$ .

Further, the  $\Delta_{sol}G^0$  values for TMZ dissolution in the examined solvents were also found to be positive values and within the range from 12.44 to 24.97 kJ mol<sup>-1</sup>. The maximum  $\Delta_{sol}G^0$  value for TMZ dissolution was detected in 1-BuOH (24.97 kJ mol<sup>-1</sup>) followed by that in IPA, EtOH, EA, H<sub>2</sub>O, PG, EG, TC, and PEG-400, and the minimum was observed in DMSO (12.44 kJ mol<sup>-1</sup>). The minimum  $\Delta_{sol}G^0$  value in DMSO could be on account of the maximum solubility of TMZ in DMSO. The lowermost value of  $\Delta_{sol}G^0$  in DMSO indicated that little energy is needed for the solubilization and dissolution of TMZ in DMSO. The results of the  $\Delta_{sol}G^0$  analysis for TMZ dissolution were found to be in good correspondence with the TMZ solubility values. The positive values of  $\Delta_{sol}H^0$  and  $\Delta_{sol}G^0$ 

Molecules **2022**, 27, 1437 9 of 11

suggest that TMZ showed endothermic and spontaneous dissolution characteristics in all the solvents examined in the current study [14,33].

The  $\Delta_{sol}S^0$  values for the TMZ dissolution characteristic in all examined solvents were also detected as positive values and within the range from 8.74 J mol<sup>-1</sup> K<sup>-1</sup> to 64.03 J mol<sup>-1</sup> K<sup>-1</sup>. The positive  $\Delta_{sol}S^0$  values suggest an entropy-driven dissolution of TMZ in all solvents. In general, the TMZ dissolution was regarded as endothermic and entropy-driven in all solvents examined in the current study [13,14,25]. The overall analysis shows that the dissolution behavior of TMZ in general was found to be endothermic, spontaneous, and entropy-driven in all the solvents considered in the current study [14,33].

## 4. Conclusions

In the present study, the experimental solubility and solution thermodynamics of TMZ, a classic DNA methylating anticancer drug, were examined in 10 frequently used solvents at five different temperatures. The solubility of TMZ in all the examined solvents was considerably augmented with an increase in temperature. The maximal mole fraction solubility of TMZ was detected in DMSO, followed by that in "PEG-400, TC, EG, PG, H<sub>2</sub>O, EA, EtOH, IPA, and 1-BuOH". In conclusion, TMZ is considered to be highly soluble in DMSO; soluble in PEG-400, TC, EG, and PG; slightly soluble in H<sub>2</sub>O, EA, and EtOH, and poorly soluble in IPA and 1-BuOH.

**Supplementary Materials:** The following are available online, Material list, Figure S1: Correlation of ln xe values of TMZ with "Van't Hoff model" in various neat solvents as a function of 1/T, Figure S2: Van't Hoff plots for TMZ plotted between ln xe and 1/T-1/Thm in various examined solvents, Table S1: A sample table for materials and Table S2: Hansen solubility parameters of TMZ and various neat solvents at T = 298.2 K.

**Author Contributions:** Conceptualization, A.A. (Abdul Ahad); Formal analysis, A.A. (Abdul Ahad); Calculations, F.S.; Funding acquisition, Y.A.B.J.; Writing—original draft, A.A. (Abdul Ahad); Writing—review and editing, F.I.A.-J., A.M.A.-M., M.R. and A.A. (Ajaz Ahmad). All authors have read and agreed to the published version of the manuscript.

**Funding:** The authors are thankful to the Researchers Supporting Project (RSP2022R457) at King Saud University, Riyadh, Saudi Arabia, for funding this project.

Institutional Review Board Statement: Not applicable.

**Informed Consent Statement:** Not applicable.

**Data Availability Statement:** The data generated from the experiments have been presented in the results.

**Acknowledgments:** The authors thank the Deanship of Scientific Research and RSSU at King Saud University for their technical support.

Conflicts of Interest: The authors declare no conflict of interest.

**Sample Availability:** Sample of the compound TMZ is available from the authors.

## References

- 1. Khan, A.; Imam, S.S.; Aqil, M.; Ahad, A.; Sultana, Y.; Ali, A.; Khan, K. Brain Targeting of Temozolomide via the Intranasal Route Using Lipid-Based Nanoparticles: Brain Pharmacokinetic and Scintigraphic Analyses. *Mol. Pharm.* **2016**, *13*, 3773–3782. [CrossRef] [PubMed]
- 2. Brada, M.; Judson, I.; Beale, P.; Moore, S.; Reidenberg, P.; Statkevich, P.; Dugan, M.; Batra, V.; Cutler, D. Phase I dose-escalation and pharmacokinetic study of temozolomide (SCH 52365) for refractory or relapsing malignancies. *Br. J. Cancer* 1999, *81*, 1022–1030. [CrossRef] [PubMed]
- 3. Khan, A.; Aqil, M.; Imam, S.S.; Ahad, A.; Sultana, Y.; Ali, A.; Khan, K. Temozolomide loaded nano lipid based chitosan hydrogel for nose to brain delivery: Characterization, nasal absorption, histopathology and cell line study. *Int. J. Biol. Macromol.* **2018**, *116*, 1260–1267. [CrossRef]
- 4. Payne, M.J.; Pratap, S.E.; Middleton, M.R. Temozolomide in the treatment of solid tumours: Current results and rationale for dosing/scheduling. *Crit. Rev. Oncol. Hematol.* **2005**, *53*, 241–252. [CrossRef] [PubMed]

Molecules **2022**, 27, 1437

5. Kim, H.; Likhari, P.; Parker, D.; Statkevich, P.; Marco, A.; Lin, C.C.; Nomeir, A.A. High-performance liquid chromatographic analysis and stability of anti-tumor agent temozolomide in human plasma. *J. Pharm Biomed. Anal.* **2001**, 24, 461–468. [CrossRef]

- 6. De, A.; Venkatesh, N.; Senthil, M.; Sanapalli, B.K.R.; Shanmugham, R.; Karri, V. Smart niosomes of temozolomide for enhancement of brain targeting. *Nanobiomedicine* **2018**, *5*, 1849543518805355. [CrossRef]
- 7. Ekeblad, S.; Sundin, A.; Janson, E.T.; Welin, S.; Granberg, D.; Kindmark, H.; Dunder, K.; Kozlovacki, G.; Orlefors, H.; Sigurd, M.; et al. Temozolomide as monotherapy is effective in treatment of advanced malignant neuroendocrine tumors. *Clin. Cancer Res.* 2007, 13, 2986–2991. [CrossRef]
- 8. Gürten, B.; Yenigül, E.; Sezer, A.D.; Malta, S. Complexation and enhancement of temozolomide solubility with cyclodextrins. Braz. J. Pharm. Sci. 2018, 54, 1–11. [CrossRef]
- 9. Yadav, P.; Rath, G.; Sharma, G.; Singh, R.; Goyal, A.K. Polysorbate 80 coated solid lipid nanoparticles for the delivery of temozolomide into the brain. *Open Pharmacol. J.* **2018**, *8*, 21–28. [CrossRef]
- 10. Rosiere, R.; Gelbcke, M.; Mathieu, V.; Van Antwerpen, P.; Amighi, K.; Wauthoz, N. New dry powders for inhalation containing temozolomide-based nanomicelles for improved lung cancer therapy. *Int. J. Oncol.* **2015**, 47, 1131–1142. [CrossRef]
- Sharma, A.K.; Gupta, L.; Sahu, H.; Qayum, A.; Singh, S.K.; Nakhate, K.T.; Ajazuddin; Gupta, U. Chitosan Engineered PAMAM Dendrimers as Nanoconstructs for the Enhanced Anti-Cancer Potential and Improved In vivo Brain Pharmacokinetics of Temozolomide. *Pharm. Res.* 2018, 35, 1–14. [CrossRef] [PubMed]
- 12. FDA. Clinical Pharmacology and Biopharmaceutics Review. NDA-Supplement 2002, 9, 1–35.
- 13. Ahad, A.; Shakeel, F.; Alfaifi, O.A.; Raish, M.; Ahmad, A.; Al-Jenoobi, F.I.; Al-Mohizea, A.M. Solubility determination of raloxifene hydrochloride in ten pure solvents at various temperatures: Thermodynamics-based analysis and solute-solvent interactions. *Int. J. Pharm.* 2018, 544, 165–171. [CrossRef] [PubMed]
- 14. Ahad, A.; Shakeel, F.; Raish, M.; Al-Jenoobi, F.I.; Al-Mohizea, A.M. Solubility and Thermodynamic Analysis of Antihypertensive Agent Nitrendipine in Different Pure Solvents at the Temperature Range of 298.15 to 318.15 degrees K. *AAPS PharmSciTech* **2017**, 18, 2737–2743. [CrossRef] [PubMed]
- 15. Ahad, A.; Shakeel, F.; Raish, M.; Ahmad, A.; Bin Jardan, Y.A.; Al-Jenoobi, F.I.; Al-Mohizea, A.M. Solubility and thermodynamic analysis of vinpocetine in various mono solvents at different temperatures. *J. Therm. Anal. Calorim.* **2022**, 147, 3117–3126. [CrossRef]
- 16. Gilant, E.; Kaza, M.; Szlagowska, A.; Serafin-Byczak, K.; Rudzki, P.J. Validated HPLC method for determination of temozolomide in human plasma. *Acta Pol. Pharm.* **2012**, *69*, 1347–1355. [PubMed]
- 17. Alshehri, S.; Shakeel, F. Solubility measurement, thermodynamics and molecular interactions of flufenamic acid in different neat solvents. *J. Mol. Liq.* **2017**, 240, 447–453. [CrossRef]
- 18. Shakeel, F.; Salem-Bekhit, M.M.; Haq, N.; Siddiqui, N.A. Solubility and thermodynamics of ferulic acid in different neat solvents: Measurement, correlation and molecular interactions. *J. Mol. Liq.* **2017**, *236*, 144–150. [CrossRef]
- 19. Higuchi, T.; Connors, K.A. Phase-solubility techniques. Adv. Anal. Chem. Instr. 1965, 4, 117–122.
- 20. Almarri, F.; Haq, N.; Alanazi, F.K.; Mohsin, K.; Alsarra, I.A.; Aleanizy, F.S.; Shakeel, F. Solubility and thermodynamic function of vitamin D3 in different mono solvents. *J. Mol. Liq.* **2017**, 229, 477–481. [CrossRef]
- 21. Laszcz, M.; Kubiszewski, M.; Jedynak, L.; Kaczmarska, M.; Kaczmarek, L.; Luniewski, W.; Gabarski, K.; Witkowska, A.; Kuziak, K.; Malinska, M. Identification and physicochemical characteristics of temozolomide process-related impurities. *Molecules* **2013**, *18*, 15344–15356. [CrossRef] [PubMed]
- 22. Shakeel, F.; Imran, M.; Haq, N.; Abida; Alanazi, F.K.; Alsarra, I.A. Solubility and thermodynamic/solvation behavior of 6-phenyl-4,5-dihydropyridazin-3(2H)-one in different (Transcutol + water) mixtures. *J. Mol. Liq.* **2017**, 230, 511–517. [CrossRef]
- 23. Hansen, C.M. Hansen Solubility Parameters: A User's Handbook, 2nd ed.; CRC Press: Boca Raton, FL, USA, 2007; p. 544.
- 24. Kitak, T.; Dumicic, A.; Planinsek, O.; Sibanc, R.; Srcic, S. Determination of solubility parameters of ibuprofen and ibuprofen lysinate. *Molecules* **2015**, *20*, 21549–21568. [CrossRef] [PubMed]
- 25. Ahmad, A.; Raish, M.; Alkharfy, K.M.; Alsarra, I.A.; Khan, A.; Ahad, A.; Jan, B.L.; Shakeel, F. Solubility, solubility parameters and solution thermodynamics of thymoquinone in different mono solvents. *J. Mol. Liq.* **2018**, 272, 912–918. [CrossRef]
- 26. Fedors, R.F. A method for estimating both the solubility parameters and molar volumes of liquids. *Polym. Eng. Sci.* **1974**, *14*, 147–154. [CrossRef]
- 27. Apelblat, A.; Manzurola, E. Solubilities of o-acetylsalicylic, 4-aminosalicylic, 3,5-dinitrosalicylic and p-toluic acid and magnesium-DL-aspartate in water from T = (278–348) K. *J. Chem. Thermodyn.* **1999**, *31*, 85–91. [CrossRef]
- 28. Manzurola, E.; Apelblat, A. Solubilities of L-glutamic acid, 3-nitrobenzoic acid, acetylsalicylic, p-toluic acid, calcium-L-lactate, calcium gluconate, magnesium-DLaspartate, and magnesium-L-lactate in water. *J. Chem. Thermodyn.* **2002**, *34*, 1127–1136. [CrossRef]
- 29. Shakeel, F.; Haq, N.; Alanazi, F.K.; Alsarra, I.A. Solubility and thermodynamics of apremilast in different mono solvents: Determination, correlation and molecular interactions. *Int. J. Pharm.* **2017**, *523*, 410–417. [CrossRef]
- 30. Krug, R.R.; Hunter, W.G.; Grieger, R.A. Enthalpy-entropy compensation. 2. Separation of the chemical from the statistic effect. *J. Phys. Chem.* **1976**, *80*, 2341–2351. [CrossRef]
- 31. Ruidiaz, M.A.; Delgado, D.R.; Martinez, F.; Marcus, Y. Solubility and preferential solvation of indomethacin in 1,4-dioxane + water solvent mixtures. *Fluid Phase Equilib.* **2010**, 299, 259–265. [CrossRef]

Molecules **2022**, 27, 1437

32. Holguin, A.R.; Rodriguez, G.A.; Cristancho, D.M.; Delgado, D.R.; Martinez, F. Solution thermodynamics of indomethacin in propylene glycol + water mixtures. *Fluid Phase Equilib.* **2012**, *314*, 134–139. [CrossRef]

33. Shakeel, F.; Haq, N.; Raish, M.; Anwer, M.K.; Al-Shdefat, R. Solubility and thermodynamic analysis of sinapic acid in various neat solvents at different temperatures. *J. Mol. Liq.* **2016**, 222, 167–171. [CrossRef]