



Article The Apparent Activation Energy of a Novel Low-Calcium Silicate Hydraulic Binder

Mónica Antunes¹, Rodrigo Lino Santos^{2,*}, João Pereira², Ricardo Bayão Horta¹, Patrizia Paradiso^{1,3}, and Rogério Colaço^{1,3}

- ¹ Faculty Instituto Superior Técnico, University of Lisbon, Av. Rovisco Pais, 1049-001 Lisboa, Portugal; monica.h.antunes@tecnico.ulisboa.pt (M.A.); teresa.empis@cires.pt (R.B.H.); patrizia.paradiso@tecnico.ulisboa.pt (P.P.); rogerio.colaco@tecnico.ulisboa.pt (R.C.)
- ² CIMPOR—Cimentos de Portugal, SGPS S.A., Praceta Teófilo Araújo Rato, 2600-540 Alhandra, Portugal; jpereira@cimpor.com
- ³ IDMEC, Instituto Superior Técnico, Universidade de Lisboa, Av. Rovisco Pais, 1049-001 Lisboa, Portugal
- * Correspondence: rlsantos@cimpor.com

Abstract: In this work, the apparent activation energy (E_a) of a novel low-calcium binder was, for the first time, experimentally determined, using a calorimetric approach. Additionally, a correlation between the E_a , measured at the acceleration period with the C/S ratio of the hydration product is proposed. The E_a of the prepared pastes was determined through isothermal calorimetry tests by calculating the specific rate of reaction at different temperatures, using two different approaches. When comparing the E_a , at the acceleration period of this novel binder with the one published for alite and belite, we observed that its value is higher, which may be a result of a different hydration product formed with a distinct C/S ratio. Finally, to study the temperature effect on the compressive strength at early ages, a set of experiments with mortars was performed. The results showed that the longer the curing time at 35 °C, the higher the compressive strength after 2 days of hydration, which suggests a higher initial development of hydration products. This study also indicated that the novel binder has a higher sensitivity to temperature when compared with ordinary Portland cement (OPC).

Keywords: hydration; kinetics; activation energy; low-calcium binder

1. Introduction

Each year, more than 4 billion tons of ordinary Portland cement (OPC) are manufactured and, by the end of 2050, its production is foreseen to increase to over 5 billion tons a year [1]. However, the production of OPC has a strong negative environmental impact since, for every ton of OPC produced, approximately 0.8 tons of CO₂ is released into the atmosphere, making this industry responsible for 5–8% of total manmade greenhouse gases [2,3]. Hence, within the scope of the 2030 ONU agenda, the development of hydraulic binders that match the technical, economic, and workability qualities of OPC but allow the reduction of the ecologic footprint represents a target and a challenge to both researchers and the cement industry. At present, a number of scholars in the world are engaged in finding solutions in this research area, as summarized in the works of Scrivener et al. and Gartner et al. [4,5], while others have assessed the sustainability of some proposed solutions, e.g., in recent works of Amran et al. or Bilek et al. [6,7].

In recent years, the CIMPOR group, in partnership with Instituto Superior Técnico, has presented a method for producing a new type of hydraulically active calcium silicate binder, which contains 33% less CaO in the raw meal than the typical Portland clinker formulations, allowing a reduction by more than 25% of the process-related CO₂ emissions [8–12]. The production concept of this new material allows a reduction of calcium incorporation in the mix and opens the possibility for the electrification of the process, which, in turn, leads to further possible significant savings in terms of greenhouse gas emissions.



Citation: Antunes, M.; Santos, R.L.; Pereira, J.; Horta, R.B.; Paradiso, P.; Colaço, R. The Apparent Activation Energy of a Novel Low-Calcium Silicate Hydraulic Binder. *Materials* 2021, 14, 5347. https://doi.org/ 10.3390/ma14185347

Academic Editors: Nikolaos Bouropoulos and Lizhi Sun

Received: 28 June 2021 Accepted: 13 September 2021 Published: 16 September 2021

Publisher's Note: MDPI stays neutral with regard to jurisdictional claims in published maps and institutional affiliations.



Copyright: © 2021 by the authors. Licensee MDPI, Basel, Switzerland. This article is an open access article distributed under the terms and conditions of the Creative Commons Attribution (CC BY) license (https:// creativecommons.org/licenses/by/ 4.0/). The novel binder consists of an amorphous calcium silicate material with a C/S molar ratio of 1.1 [12] and, compared with traditional OPC, presented the following characteristics when alkali activated with a waterglass solution: a competitive mechanical performance, lower heat of hydration, and higher workability with lower water/solid ratios [11].

In order to better understand the properties and the hydration mechanisms of this novel binder, an important parameter to study is the activation energy of the pastes either hydrated with water or with the activating solution.

When a hydraulic binder comes in contact with water or an activating solution, it undergoes a series of reactions that causes heat release and the hardening of the material. The study of this rise in temperature can give important information about OPC pastes and concrete, as well as alkali-activated materials. For example, it can help to understand the sensitivity of concrete hydration processes in relation to temperature and allows the estimation of compressive strength of cement pastes at an early age [13]. Additionally, its study on alkali-activated materials such as slag allows the prediction of how hightemperature curing can affect the acceleration of the reaction [14].

Therefore, to capture the temperature sensitivity of a particular mixture, the Arrhenius equation (Equation (1)) can be used.

$$k = A e^{\frac{-L_d}{RT}} \tag{1}$$

where "k" represents the reaction velocity constant, "A" the pre-exponential constant, " E_a " the apparent activation energy, "R" the perfect gas constant, and "T" the temperature.

This equation correlates the kinetics of the mixture (k) with the apparent activation energy (E_a), which refers to the minimum amount of energy required for the occurrence of a particular reaction, which, in this case, is the hydration reaction.

The E_a represents an important parameter to characterize the sensitivity of the concrete hydration processes to temperature and allows the prediction of the compressive strength of OPC concrete. If both the E_a and the effect of time in temperature are taken into account, the physical and mechanical properties of OPC can be predicted [15].

Typical E_a values for the aqueous dissolution of oxide and hydroxide minerals range from 19 to 86 kJ/mol [16], whereas studies on the E_a of blast furnace slag with different compositions of alkaline activators indicate that E_a can range from 39.2 kJ/mol [17] to 75.2 \pm 6.7 kJ/mol [14].

 E_a can be calculated by using the method of the single linear approximation of reaction rate, in which the reaction rate of the mixture is calculated by applying a best-fit line of the linear acceleration period on the isothermal test [18].

Linearizing Equation (1), we obtain Equation (2).

$$\ln(k) = \ln(A) - \frac{E_a}{R} \frac{1}{T}$$
⁽²⁾

Huang et al. observed that by mixing 4% of portlandite (CH) with alite (C₃S), there is an increase in the E_a , from 35 kJ/mol to 36 kJ/mol, which indicates that the CH presents a higher energy barrier for nucleation of hydration products than alite. On the other hand, when mixing C₃S with calcium silicate hydrates (C-S-H), the E_a is reduced to 34 kJ/mol; this occurs because the C-S-H has an auto-catalytic effect on the nucleation of hydration products; therefore, less energy is required for the precipitation of the specimen [19].

Thomas et al. [20] studied the kinetic mechanisms and activation energy for belite (C₂S), observing that the activation energy for neat pastes of β -C₂S was 32 kJ/mol, while for a more reactive form of belite, the activation energy increased to 55 kJ/mol. This difference was related to distinct rate-controlling steps for the hydration process. While the lower value was attributed to the dissolution of C₂S, the higher value was suggested to be related to the nucleation and growth of the hydration products. In the same study, Thomas et al. [20] studied how the presence of sodium silicate in the hydration solution of a paste made of neat belite influenced the belite hydration mechanism. A two-step

behavior was observed, which included an initial stage, before the peak of maximum heat release, where the E_a was approximately 50 kJ/mol, and a second stage after the peak, when the activation energy dropped and stabilized around 32 kJ/mol, thus indicating that the hydration process was controlled initially by nucleation and growth mechanism, and finally, by dissolution.

Mehdizadeh et al. [17] investigated how the presence of sodium affected the E_a of activated phosphorous slag. The tests were performed with activators with different ratios of SiO₂/Na₂O and Na₂O/Al₂O. They reported that by decreasing the silica content and increasing the alkaline ratio, there is a decrease in the E_a , from 44.5 kJ/mol to 39.2 kJ/mol. Joseph et al. [14] performed a similar study on the apparent activation energy of ground granulated blast furnace slag and class F fly ash, using NaOH and Na₂SiO₃ as activators; they observed that the reaction mechanism is governed by chemically controlled reactions and reported an E_a that ranged from 48.2 ± 5.9 kJ/mol to 75.2 ± 6.7 kJ/mol, depending on the method used to calculate it. Previous studies [21] with blast furnace slags activated with a solution with an alkali modulus (SiO₂/Na₂O ratio) of 1.5 and a Na₂O concentration of 4%wt also reported similar values.

The aim of this work is to calculate the E_a of a novel low-calcium hydraulic binder, to better understand its hydration reaction and temperature dependence. Additionally, to consolidate these results, an experimental study on the temperature effect in the compressive strength at early ages of mortars was performed. The E_a calculations were achieved by using the Arrhenius equation, implementing two different approaches.

Therefore, for the first time, the activation energy of the novel low-calcium hydraulic binder was calculated. The binder was hydrated with either water or an activating sodium silicate solution at different temperatures, ranging from 20 to 35 °C. The results were compared with previous works in order to be able to relate the CaO/SiO₂ ratio of the hydrated product with the E_a of the reaction.

2. Materials and Methods

2.1. Preparation of the Binder

Common Portland cement clinker raw materials were used in the production of the novel amorphous calcium silicate hydraulic binder, with the overall chemical composition being adjusted to a total C/S molar ratio of 1.1. The raw materials were ground, mixed, and compressed in a disc. The compressed disc was broken into four pieces and placed in a silicon carbide crucible. The filled silicon carbide crucible was placed in an electric furnace and heated at a rate of 25 °C/min, to 900 °C, maintaining this temperature for 1 h, to allow the saturation of the chamber atmosphere with CO₂. Then, the furnace temperature was raised to 1550 °C and kept for 1 h to guarantee the complete melting of the powder mix and its chemical homogenization. Finally, the amorphous material was quenched by pouring the molten mixture into a water container. The amorphous hydraulic binder produced was then ground with a ring mill for 3 min, obtaining a final Blaine fineness around 6000 cm²/g.

2.2. Preparation of the Sodium Silicate Solution

The sodium silicate solution was obtained by equilibrating a solution of Na₂SiO₃ (Na₂O: 7.5–8.5% SiO₂, 25.5–28.5%, Chem Lab, Zedelgem, Belgium) with NaOH (98.2%, VWR-Prolabo, Matsonford, PA, USA) to achieve a SiO₂/Na₂O modulus of 1.2. The overall content of Na₂O in solution, with respect to the binder, was defined as 2%wt, and extra deionized water was added in order to achieve a water/solids ratio of 0.35.

2.3. Calorimetric Analysis

The isothermal calorimetry tests were performed on a TAM Air instrument (Waters Sverige AB, Sollentuna, Sweden). Pastes prepared with the amorphous binder, and a water/solids ratio of 0.35 were inserted into vials ex situ; therefore, the first exothermic peak characteristic of the wetting of the amorphous binder is not displayed, and the correct heat released was only considered after the first 45 min to allow for the equipment to stabilize.

The experiments were performed at 20, 25, 30, and 35 °C. These temperatures were chosen accordingly to the characteristics of the equipment and the qualities of the binder.

2.4. Preparation of the Mortars

Five different mortars were prepared with this new binder. Four of them were cured at 35 °C for 2 h, 6 h, 22 h, and 44 h under relative humidity (HR) conditions above HR90% and then transferred to another cabinet at 20 °C and HR95% until they were mechanically tested. The other mortar was cured at 20 °C and HR95% during the entire duration of the experiment. All mortars were alkali activated with sodium silicate, using a solid/water ratio of 0.365; SiO₂/Na₂O modulus of 0.9; Na molarity of 3.5 M and overall content of Na₂O in solution, with respect to the binder, of 3.2%wt.

After 48 h, compressive strength tests were performed on all mortars. Furthermore, mortars cured at 20 $^{\circ}$ C and those cured at 35 $^{\circ}$ C for the first 44 h were also tested at 7 and 28 days of hydration.

3. Results

The heat development rate of the pastes was studied at 20, 25, 30, and 35 $^{\circ}$ C in order to correctly employ Equation (2). For pastes hydrated with either water or an alkaline activator, the calorimetric curves and the accumulated heat in the function of time are presented in Figure 1.

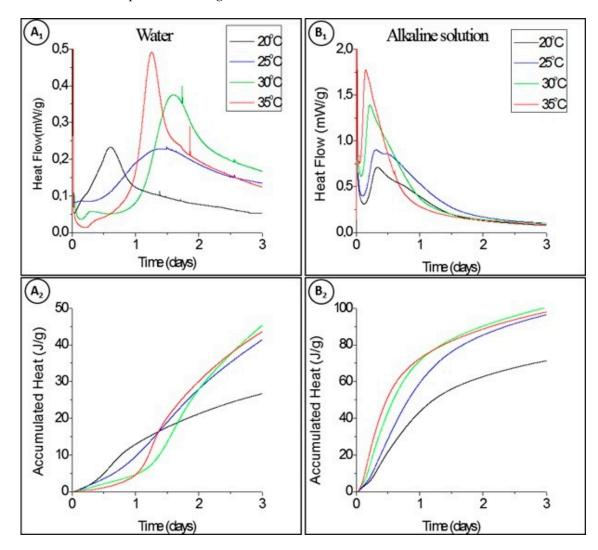


Figure 1. Heat release (A_1, B_1) and accumulated heat release (A_2, B_2) in function of time at different temperatures, with different hydration solutions: water (A_1, A_2) and alkaline solution (B_1, B_2) .

A best-fit line was adjusted to the acceleration period in order to obtain the "k" term of Equations (1) and (2) through the slope of the fitting equation. The fits were performed in all the experiments made either with pastes hydrated with water or with alkali-activated pastes. Figure 2 presents an example of a calorimetric curve with the respective best-fit linear analysis for the 35 °C alkali-activated sample.

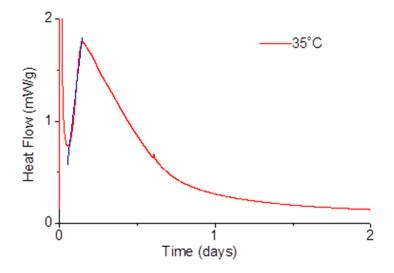


Figure 2. Heat release of a paste activated with Na_2SiO_3 and a water/solid ratio of 0.35 at 35 °C, with a best-fit line on the linear acceleration period (blue line).

Figure 3 correlates $\ln(k)$ with 1/T for each temperature and hydration condition. The fit for alkali-activated pastes at different temperatures is depicted as a red dashed line, while the fit for pastes prepared with water is shown as a blue dashed line. The activation energy values were determined by using the expressions 3 and 4, which represent the fitting equations obtained from Figure 3, and the values of 82 kJ/mol and 85 kJ/mol were obtained for the alkali-activated pastes and for the pastes prepared with water, respectively.

Alkali-activated (red line): $\ln(k) = -9818.9 (1/T) + 16.068 E_a = 82 \text{ kJ/mol}$ (3)

Water (blue line)
$$\ln(k) = -10255 (1/T) + 14.969 E_a = 85 \text{ kJ/mol}$$
 (4)

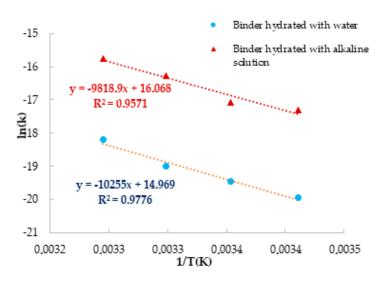


Figure 3. Graphic representation of $\ln(k)$ in function of 1/T for the temperatures 20, 25, 30, and 35 °C. The blue dots correspond to the pastes hydrated with water, while the red triangle corresponds to the alkali-activated pastes. The best fit is showed as dashed lines.

Another method that can be applied to calculate the E_a , previously used by Joseph et al. [14], is the rearrangement of the Arrhenius equation (Equation (1)) to obtain the instantaneous activation energy. This is carried out by writing the Arrhenius equation at two different temperatures, T_1 and T_2 , and then subtracting them.

Then, to obtain the same behavior of the system at different curing temperatures, the concept of equivalent age is used. This represents the time at which both systems have the same degree of reaction (α) [22]. The α can be calculated using the expression (5), where Q(t) is the cumulative heat released, and Q_{∞} is the heat release at an infinite time.

$$\alpha = \frac{Q(t)}{Q_{\infty}}$$
(5)

Therefore, if we define $\tau(T_2)$ and $\tau(T_1)$ as the equivalent age at which the degree of reaction is identical in both systems, we obtain expression (6) as follows:

$$\tau(T_2) = \tau(T_1) \cdot \exp\left\{-\frac{E_a}{R} \cdot \left(\frac{1}{T_2} - \frac{1}{T_1}\right)\right\}$$
(6)

Hence, to be able to apply Equation (6), the equivalent age in the activated binder systems of 25 °C and 35 °C, was calculated using Equation (5), at different times of the acceleration period. Since the remaining parameters of Equation (6) are known constants (R, T_1 , and T_2), it is possible to relate the E_a to α . The results are presented in Figure 4.

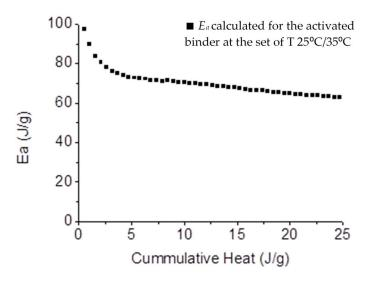
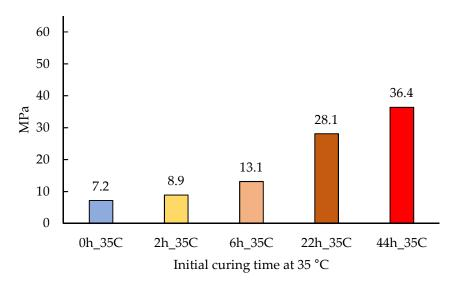
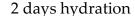


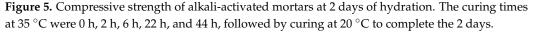
Figure 4. Evolution of the E_a of the activated binder determined by Equation (6), at the set of temperatures 25 °C and 35 °C.

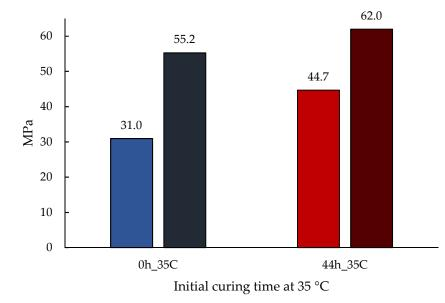
To experimentally observe the impact that the temperature has on the compressive strength of the binder, five mortars were alkali activated with sodium silicate and cured for different durations at 35 °C, followed by a curing treatment at 20 °C until being tested. The results obtained after 2 days of hydration are presented in Figure 5.

Compressive strength tests at 7 and 28 days of hydration were also performed on two mortars, initially cured for 0 h and 44 h at 35 °C, and then at 20 °C. The results are presented in Figure 6.









7 and 28 days of hydration

Figure 6. Compressive strength of alkali-activated mortars at 7 (light blue and light red) and 28 days (dark blue and dark red) of hydration. The curing times at 35 °C were 0 h and 44 h, followed by curing at 20 °C to complete the 7 and 28 days.

4. Discussion

It is broadly accepted by the scientific community that cement hydration is a reaction that undergoes a dissolution–precipitation process [23]. In the first stage of the hydration, the slow observed kinetic is related to the ionic dissolution, which represents the initial rate-controlling step. During this period, the ionic concentration in solution increases until it reaches a saturation point and an equilibrium phase, less soluble than the precursor phase, starts to precipitate, which, in this case, are the C-S-H products. This stage occurs at the so-called acceleration period, measured by isothermal calorimetry, in which the controlling step is the heterogeneous nucleation and growth of C-S-H [19,24]. This type of exothermic reaction is responsible for a large amount of heat release, which can be deleterious on large volume concrete structures, such as dams, since the self-generated heat accumulates within the structure, causing fractures due to localized thermal expansion and decreasing its lifespan [25].

Traditional OPC, after 72 h of hydration, releases more than 250 J/g of cumulative heat [26]. In contrast, in this work, we observed that the hydration of the novel binder, for the same period of time, releases a cumulative heat that is only one-sixth of this value, when hydrated with water, and one-third when activated with the alkaline solution, as seen in Figure 1; however, the strength developed by this binder is still competitive with OPC from the 7th day of hydration and further [11].

Two different approaches were used in the present work to calculate the E_a of the nucleation and growth mechanism at the acceleration period of the reaction. In the first approach, based on Equation (2), which relates the rate of the reaction with the temperature, values of 82 kJ/mol and 85 kJ/mol were obtained for the activated and non-activated pastes, respectively. This further indicates that the measured system is far from a dissolution-controlled regime since it is known that the dissolution of a given material is highly dependent on the pH. This is supported by the work of Li et al., whose results indicate that the pH has a significant effect on the value of the E_a for systems of alkali-activated slag in the range between pH 12 and pH 13.6, revealing an E_a at 1 day in the range of 70–96 kJ/mol for a pH 12 and around 3 kJ/mol for a pH 13.6 [27].

For the second method, based on Equation (6), which correlates the E_a with the degree of the reaction, a range of values from 63 to 80 kJ/mol were obtained in the region of the acceleration period. The small discrepancy in the calculated E_a , when compared to the first approach, has been already reported by Joseph et al. [14], who correlate E_a with the use of different methods of calculation. Furthermore, we can observe that the range of E_a calculated stands above the dissolution E_a of wollastonite (54.7 kJ/mol [16]), which further indicates that this value is not correlated with a dissolution mechanism. This assumption results from the knowledge that wollastonite is a non-hydraulic phase [23], contrary to the present amorphous binder, which dissolves to further precipitate C-S-H products [10,11]; hence, its E_a for dissolution should be lower than that presented for wollastonite.

Therefore, the obtained E_a values can be translated as the energy necessary to provide to the system so that the nucleation and growth of C-S-H can occur [19].

When comparing the E_a , at the acceleration period of this novel binder with alite and belite, 51 [28] and 55 kJ/mol [20], we can observe that the values of 82–85 kJ/mol are considerably higher. This may be due to the formation of structurally different hydration products. In fact, previous works have reported that this material, instead of producing a C-S-H with a C/S ratio of 1.7 [29], such as alite and belite, produces a C-S-H with a ratio of 1.1 [30]. It is known that the mean silicate chain length of a C-S-H structure increases as the Ca/Si ratio decreases. Hence, we hypothesized that the higher the polymerization degree required to form those C-S-H structures, the higher the energy input necessary, translating into higher values of E_a . Additionally, because this binder has the particularity of producing tobermorite 9 Å, [30], more energy will be required in its growth, since this material has highly polymerized silica chains.

The addition of sodium silicate, which causes an increase in alkalinity, showed a considerable impact on the first hours of reaction, decreasing the slow reaction period, characteristic of dissolution. This is a consequence of the influence of pH since its increase causes a rise in the solubility of $[SiO_4]^{4-}$ ions [31], but also due to the addition of more silica units into the system, allowing the dissolved calcium ions that are in majority to rapidly react and produce C-S-H.

The use of this salt also decreases the E_a from 85 to 82 kJ/mol. This small decrease may be a result of the presence of $[SiO_4]^{4-}$ that facilitates the nucleation and growth of the C-S-H, similar to what was reported by Thomas et al. [20], which showed that the E_a of belite decreased from 55 kJ/mol to 50 kJ/mol when preparing pastes with water or with a solution of sodium silicate, respectively.

The proximity of the E_a values (for the nucleation and growth rate-controlling step) in the studied systems may indicate that a similar C-S-H is formed by using either water or the alkaline solution. In fact, this theory can be sustained by the work of Santos et al. [11], which reported the main hydration product for both pastes resulted in a C-S-H type phase with a semi-crystalline nature, with the crystalline part of this hydration product resembling an ordered tobermorite-like structure.

Finally, to discuss the temperature effect on the early age compressive strength of the binder, first, we need to compare it with the experimental results obtained by Ezziane et al. [32]. In this study, mortars made with OPC were cured under constant temperatures of 20, 40, and 60 °C, and no significant changes were found by the authors. If we contrast these results with the mortar's compressive strength obtained with the novel binder (Figures 5 and 6), and we confirm that the hydraulic reaction of the novel binder has a higher sensitivity to temperature. This was expected since the binder has a higher E_a . In fact, the longer the curing times at 35 °C, the higher the compressive strength results obtained. This increase in early age mechanical performance suggests a higher development of hydration products, which may be a result of the increase in solubility enhanced by the higher temperatures. Since the dissolution process is the initial rate-controlling step, by facilitating this process, the ionic concentration in the solution that is necessary to reach saturation point and start precipitation is anticipated, which translates into higher initial strengths.

Therefore, the higher temperature sensitivity that this novel binder presents can be used to adjust and optimize the reaction mechanism and kinetics of the hydration reaction to a given situation, such as increasing the rate of cement hydration, decreasing setting time, or even accelerating its compressive strength performance. With this purpose, further temperature sensitivity tests must be performed to be able to optimize the amount of time that the hydration should occur at higher temperatures and correlate it to the physical properties shown on the hydrated binder.

5. Conclusions

In this work, the activation energy of a novel low-calcium hydraulic binder was experimentally obtained using calorimetric experiments at 20, 25, 30, and 35 °C. The obtained results revealed the following conclusions:

- The *E_a* correlates with the acceleration period and can be translated as the energy necessary to provide to the system so that the nucleation and growth of C-S-H can occur;
- The experimental E_a , calculated for this new amorphous hydraulic binder (82–85 kJ/mol) is higher than that of alite or belite (51 and 55 kJ/mol). This difference in E_a may result from the formation of structurally different hydration products, with a lower C/S ratio of 1.1;
- It was hypothesized that a higher *E_a* at the acceleration period may translate into a higher mean silicate chains length of C-S-H with a lower C/S ratio;
- The similarity of the activation energy value determined for the alkali-activated the non-activated pastes may indicate the formation of similar C-S-H products. The small decrease may be a result of the presence of [SiO₄]⁴⁻ species, which facilitates the nucleation and growth of the C-S-H;
- The compressive strength tests on mortars cured for different periods of time at a higher temperature suggest that this novel binder has a higher sensitivity to temperature when compared with OPC;
- The increase in temperature promotes a faster dissolution of the binder, which allows for the formation of a more hydrated product at early ages;
- A low amount of released heat after 3 days of hydration was reported in this novel binder, i.e., (45 J/g, when hydrated with water, and 100 J/g when hydrated with the activating solution). Previous studies have confirmed that, even with this low amount of heat release, the binder is able to obtain competitive strengths, which opens the

possibility of producing a hydraulic binder with a compressive strength comparable to that of OPC but with a lower CO₂ footprint and improved hydration heat properties.

Author Contributions: Conceptualization, R.C., R.B.H., R.L.S., P.P. and J.P.; methodology, R.L.S., P.P., J.P., R.C. and R.B.H.; validation, R.C., R.B.H. and J.P.; formal analysis, M.A., P.P. and R.L.S.; investigation, M.A. and R.L.S.; resources, R.C. and J.P.; data curation, M.A. and R.L.S.; writing—original draft preparation, M.A., P.P. and R.L.S.; writing—review and editing, R.C., M.A., P.P. and R.L.S.; supervision, R.C., P.P. and R.L.S.; project administration, R.C.; funding acquisition, R.C. All authors have read and agreed to the published version of the manuscript.

Funding: This work was supported by CIMPOR SGPS under contract CIMPOR/ADIST 006/2016 and, through IDMEC, under LAETA, project UIDB/50022/2020.

Acknowledgments: The authors would like to dedicate the work to the loving memory of Patrizia Paradiso, for her sharing and friendship over the years.

Conflicts of Interest: The authors declare no conflict of interest.

References

- 1. Lehne, J.; Preston, F. *Making Concrete Change Innovation in Low-Carbon Cement and Concrete*, 1st ed.; The Royal Institute of International Affair: London, UK, 2018.
- 2. Andrew, R.M. Global CO₂ emissions from cement production, 1928–2018. Earth Syst. Sci. Data 2019, 11, 1675–1710. [CrossRef]
- 3. Monteiro, P.J.M.; Miller, S.A.; Horvath, A. Towards sustainable concrete. *Nat. Mater.* **2017**, *16*, 698–699. [CrossRef]
- 4. Gartner, E.; Hirao, H. A Review of alternative approaches to the reduction of CO₂ emissions associated with the manufacture of the binder phase in concrete. *Cem. Concr. Res.* **2015**, *78*, 126–142. [CrossRef]
- Scrivener, K.L.; John, V.M.; Gartner, E.M. Eco-efficient cements: Potential economically viable solutions for a low-CO₂ cementbased materials industry. *Cem. Concr. Res.* 2018, 114, 2–26. [CrossRef]
- 6. Amran, M.; Fediuk, R.; Murali, G.; Avudaiappan, S.; Ozbakkaloglu, T.; Vatin, N.; Karelina, M.; Klyuev, S.; Gholampour, A. Fly ash-based eco-efficient concretes: A comprehensive review of the short-term properties. *Materials* **2021**, *14*, 4264. [CrossRef]
- Bilek, V.; Sucharda, O.; Bujdos, D. Frost resistance of alkali-activated concrete—An important pillar of their sustainability. Sustainability 2021, 13, 473. [CrossRef]
- 8. Horta, R.S.B.; Colaço, R.A.C.; Lopes, J.N.A.; Santos, R.L.; Pereira, J.C.; Rocha, P.J.P.; Lebreiro, S.M.M. Dendritic Belite Based Hydraulic Binders and Methods for Their Manufacturing. European Patent EP 3247685 B1 20200819 (EN), 19 January 2015.
- Horta, R.S.B.; Colaço, R.A.C.; Lopes, J.N.A.; Santos, R.L.; Pereira, J.C.; Rocha, P.J.P.; Lebreiro, S.M.M. Amorphous Low-Calcium Content Silicate Hydraulic Binders and Methods for Their Manufacturing. European Application Patent EP15708913.7, 19 January 2015.
- 10. Santos, R.L. New Hydraulic Binders with Low Calcium Content. Ph.D. Thesis, Universidade de Lisboa, Lisbon, Portugal, 2016.
- 11. Santos, R.L.; Horta, R.B.; Al, E. Alkali activation of a novel Calcium-Silicate hydraulic binder with CaO/SiO₂ = 1.1. *J. Am. Ceram. Soc.* **2018**, *101*, 4158–4170. [CrossRef]
- 12. Santos, D.; Santos, R.L.; Pereira, J.; Horta, R.B.; Colaço, R.; Paradiso, P. Influence of Pseudowollastonite on the performance of low calcium amorphous hydraulic binders. *Materials* **2019**, *12*, 3457. [CrossRef]
- 13. Yang, H.M.; Kwon, S.J.; Myung, N.V.; Singh, J.K.; Lee, H.S.; Mandal, S. Evaluation of strength development in concrete with ground granulated blast furnace slag using apparent activation energy. *Materials* **2020**, *13*, 442. [CrossRef]
- 14. Joseph, S.; Uppalapati, S.; Cizer, O. Instantaneous activation energy of alkali activated materials. *RILEM Tech. Lett.* **2019**, *3*, 121–123. [CrossRef]
- Mierzwiński, D.; Walter, J.; Olkiewicz, P. The influence of alkaline activator concentration on the apparent activation energy of alkali-activated materials. In *MATEC Web of Conferences, Proceedings of the MATBUD*'2020—Scientific-Technical Conference: E-Mobility, Sustainable Materials and Technologies, Cracow, Poland, 19–21 October 2020; EDP Sciences: Les Ulis, France, 2020; Volume 322, p. 01008. [CrossRef]
- Palandri, J.L.; Kharaka, Y.K. A Compilation of Rate Parameters of Water-Mineral Interaction Kinetics for Application to Geochemical Modeling; USGS Open File Report; USGS: Reston, VA, USA, 2004; Volume 2004-1068, p. 71.
- 17. Mehdizadeh, H.; Najafi Kani, E. Rheology and apparent activation energy of alkali activated phosphorous slag. *Constr. Build. Mater.* **2018**, *171*, 197–204. [CrossRef]
- 18. Poole, J.L.; Riding, K.A.; Folliard, K.J.; Juenger, M.C.G.; Schindler, A.K. Methods for calculating activation energy for Portland cement. *ACI Mater. J.* 2007, 104, 86–94. [CrossRef]
- 19. Huang, L.; Yang, Z. Hydration kinetics of tricalcium silicate with the presence of portlandite and calcium silicate hydrate. *Thermochim. Acta* **2019**, *681*, 178398. [CrossRef]
- 20. Thomas, J.J.; Ghazizadeh, S.; Masoero, E. Kinetic mechanisms and activation energies for hydration of standard and highly reactive forms of β-dicalcium silicate (C2S). *Cem. Concr. Res.* **2017**, *100*, 322–328. [CrossRef]
- 21. Fernández-Jiménez, A.; Puertas, F. Alkali-activated slag cements: Kinetic studies. Cem. Concr. Res. 1997, 27, 359–368. [CrossRef]

- Nielsen, C.V.; Kaasgaard, M. Activation energy for the concrete maturity model—Part 1: Compressive strength tests at different curing temperatures. Nord. Concr. Res. 2020, 62, 87–106. [CrossRef]
- 23. Scrivener, K.L.; Nonat, A. Hydration of cementitious materials, present and future. Cem. Concr. Res. 2011, 41, 651–665. [CrossRef]
- 24. Bullard, J.W.; Jennings, H.M.; Livingston, R.A.; Nonat, A.; Scherer, G.W.; Schweitzer, J.S.; Scrivener, K.L.; Thomas, J.J. Mechanisms of cement hydration. *Cem. Concr. Res.* 2011, 41, 1208–1223. [CrossRef]
- 25. Klemczak, B.; Batog, M. Heat of hydration of low-clinker cements: Part I. Semi-adiabatic and isothermal tests at different temperature. J. Therm. Anal. Calorim. 2016, 123, 1351–1360. [CrossRef]
- 26. Zayed, A. *Effects of Portland Cement Particless Size on Heat of Hydration;* Technical Report 01516423; Department of Transportation Research: Lauderdale, FL, USA, 2013. [CrossRef]
- 27. Li, P.; Tang, J.; Chen, X.; Bai, Y.; Li, Q. Effect of temperature and PH on early hydration rate and apparent activation energy of alkali-activated slag. *Adv. Mater. Sci. Eng.* 2019, 2019, 3531543. [CrossRef]
- 28. Thomas, J.J. The instantaneous apparent activation energy of cement hydration measured using a novel calorimetry-based method. *J. Am. Ceram. Soc.* **2012**, *95*, 3291–3296. [CrossRef]
- 29. Gartner, E.; Maruyama, I.; Chen, J. A new model for the C-S-H phase formed during the hydration of Portland cements. *Cem. Concr. Res.* 2017, *97*, 95–106. [CrossRef]
- 30. Paradiso, P.; Santos, R.L.; Horta, R.B.; Lopes, J.N.C.; Ferreira, P.J.; Colaço, R. Formation of nanocrystalline tobermorite in calcium silicate binders with low C/S ratio. *Acta Mater.* **2018**, *152*, 7–15. [CrossRef]
- 31. Dupuis, R.; Gomes Rodrigues, D.; Champenois, J.-B.; Pellenq, R.; Poulesquen, A. Time resolved alkali silicate decondensation by sodium hydroxide solution. *J. Phys. Mater.* **2020**, *3*, 014012. [CrossRef]
- 32. Ezziane, K.; Bougara, A.; Kadri, A.; Khelafi, H.; Kadri, E. Compressive strength of mortar containing natural pozzolan under various curing temperature. *Cem. Concr. Compos.* 2007, *29*, 587–593. [CrossRef]