



Article

Recycling Vanadium and Proton-Exchange Membranes from Waste Vanadium Flow Batteries through Ion Exchange and Recast Methods

Wei-Sheng Chen , Yu-An Chen , Cheng-Han Lee * and Yen-Jung Chen

Department of Resources Engineering, National Cheng Kung University, No. 1, Daxue Rd., East Dist., Tainan City 701401, Taiwan; kenchen@mail.ncku.edu.tw (W.-S.C.); n46084167@ncku.edu.tw (Y.-J.C.)

* Correspondence: n46084117@gs.ncku.edu.tw (Y.-A.C.); n48091013@gs.ncku.edu.tw (C.-H.L.)

Abstract: This study aims to provide a system to recycle vanadium resources and recover membranes from waste proton-exchange membranes. This research is divided into two parts. To begin, ion exchange batch and column experiments were applied to adsorb vanadium in a membrane. In this process, the waste membrane was initially dissolved in a 50% ethanol solution, and the suspension obtained by dispersing the membrane had 74 mg/L of vanadium. Then, Dowex G26 resin was used to adsorb vanadium from the membrane dispersion in the ion-exchange process. The adsorptive behavior and optimal parameters were explored in this study. The vanadium ions were then eluted by HCl to obtain an enrichment solution, and the V₂O₅ was received through precipitation and calcination methods. After obtaining the vanadium-free dispersion, the recycled membrane was prepared by recasting it in the second part. The characteristics of the recycled membrane, such as the moisture, FTIR spectra, ion-exchange capacity, and ion conductivity, are discussed. The results revealed that the adsorption capacity of vanadium through Dowex G26 was 81.86 mg/g. The eluting efficiency of HCl was 97.5%, and the optimal parameters of the precipitation and calcination processes were set as pH 5, NH₄Cl:V = 2:1, and 350 °C. The moisture of the recycled membrane was 25.98%, and the IEC was 0.565 meq/g. The consequences of FTIR and ion conductivity demonstrated that the vanadium in the recycled membrane was eliminated by the ion-exchange method; however, the microstructure of the recycled membrane was influenced during ion exchange and recasting.

Keywords: vanadium flow battery; proton-exchange membrane; vanadium; ion exchange; Dowex G26; recovery; recast



check for

Citation: Chen, W.-S.; Chen, Y.-A.; Lee, C.-H.; Chen, Y.-J. Recycling Vanadium and Proton-Exchange Membranes from Waste Vanadium Flow Batteries through Ion Exchange and Recast Methods. *Materials* **2022**, 15, 3749. https://doi.org/10.3390/ ma15113749

Academic Editors: Adam Cwudziński and Lifeng Zhang

Received: 26 April 2022 Accepted: 22 May 2022 Published: 24 May 2022

Publisher's Note: MDPI stays neutral with regard to jurisdictional claims in published maps and institutional affiliations.



Copyright: © 2022 by the authors. Licensee MDPI, Basel, Switzerland. This article is an open access article distributed under the terms and conditions of the Creative Commons Attribution (CC BY) license (https://creativecommons.org/licenses/by/4.0/).

1. Introduction

The vanadium flow battery (VFB) has attracted considerable attention as a future energy storage system that can offer a megawatt/h storage of the electric energy from renewable energies, including solar energy and wind energy [1–3]. According to the report of the U.S. Department of Energy, there are 66 vanadium flow battery energy storage systems in the world [4]. The VFB consists of a stack and two electrolyte tanks. The positive (VO_2^+/VO^{2+}) and negative (V^{3+}/V^{2+}) electrolytes are stored in the tank, respectively, and can be pumped into the stack to drive the redox reaction [5] (Figure 1). The positive and negative electrolytes operate between VO_2^+/VO^{2+} and V^{3+}/V^{2+} in the strong H_2SO_4 aqueous solution during the charge and discharge cycle. The electrochemical reactions of positive and negative equations are shown in Equations (1) and (2) [6,7].

Positive:
$$VO_2^+ + 2H^+ + e^- \rightleftharpoons VO^{2+} + H_2O$$
 (1)

Negative:
$$V^{3+} + e^- \rightleftharpoons V^{2+}$$
 (2)

Materials 2022, 15, 3749 2 of 16

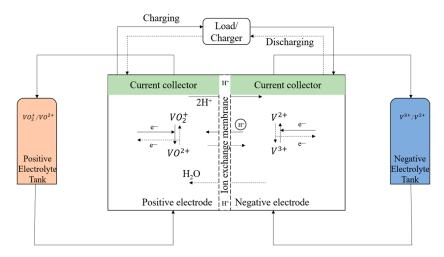


Figure 1. Model of a vanadium redox battery.

In the stack, electrolytes are separated by a proton-exchange membrane that makes the proton maintain the electrical balance during the charge and discharge cycle. There are various types of proton-exchange membranes, and the most common is Nafion, which is the primary type discussed in this study. Nafion is a polymer material perfluorinated membrane with strong acid resistance and high proton conductivity [8]. The proton can transfer from side to side through the hydrophilic ion cluster [9]. The high proton conductivity gives the Nafion a great advantage as a VFB proton-exchange membrane but leads to a crucial problem, vanadium fouling.

The literature reported that the proton conductivity will be reduced with continuous VO^{2+} ion penetration [10]. The VO^{2+} ion is observed to bond with the sulfonic acid sites through water protons in the vanadyl ion hydration shell [11]. The mechanism of the reaction between vanadium and sulfonic groups is presented in Figure 2. The sulfonic ion dominated by the vanadium ion was unable to transport protons. The continuous decrease of conductivity will deteriorate the battery capacity and finally make the membrane dysfunctional [12]. This scenario will cause considerable costs and vanadium losses when replacing new membranes during the daily operation of VFB. Therefore, it is necessary to recover the waste membrane and recycle the vanadium resources in the membrane to reach the goal of resource circulation.

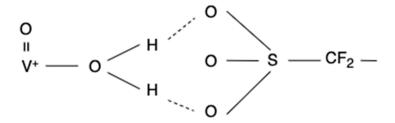


Figure 2. The mechanism of the reaction between vanadium and sulfonic groups.

There is no research yet reporting the method of recovering the waste membrane from VFB; however, experiments on recovering the proton-exchange membrane of fuel cell batteries have been conducted, and their information is demonstrated in Table 1 [13–16]. This study aims to provide a simple system to recycle vanadium resources and recover membranes from waste Nafion.

Materials 2022. 15, 3749 3 of 16

Table 1. The information of recovering the proton-exchange membrane from fuel cell batteries.

Author	Description
Xu F. et al. [13]	The catalyst-coated membrane was dipped into sulfuric acid until the formation of transparent solution composed of Pt and perfluorosulfonic acid resin. The membrane was dissolved, and the amorphous carbon nanoparticles as catalyst supports in catalyst layers were oxidized. Subsequently, both metal Pt and perfluorosulfonic acid resin were separated by centrifugal separation. Then, the resin was recast into a membrane, and the single fuel cell performance was tested.
Moghaddam J. A. et al. [14]	The three different dissolution methods were used to resolve the Nafion membranes, and then the obtained solutions were cast. The prepared different recast Nafion membranes were evaluated by water uptake measurement, swelling behaviors, ion-exchange capacity, and proton conductivity at different temperatures. The results showed the different recast Nafion membranes had more appropriate water uptake, proton conductivity, and chemical and mechanical stability levels compared with the commercial Nafion membrane.
Silva R. et al. [15]	Perfluorosulfonate ionomer dispersions in three different solvents (ethylene glycol, dimethyl sulfoxide, and dimethylformamide) were used to prepare solution-cast membranes. The dispersions were obtained by dissolution of Nafion [®] 112 membranes in a reactor using a water—ethanol solution. The results show that all cast samples had lower chemical stability compared with commercial membranes. Moreover, only membranes cast from dimethylformamide-based dispersions gave conductivity performance comparable to those of Nafion [®] 112 and 115.
Laporta M. et al. [16]	In the present study, some procedures for preparing a Nafion water dispersion, starting from a Nafion-117 membrane, are described. The morphological characteristics of the prepared dispersions were compared with Nafion commercial dispersion (NCD). Moreover, membranes with a thickness of 5–20 µm were prepared and characterized, using both the obtained and the NCD dispersions. The obtained data showed that Nafion water dispersion, which can be used to prepare the membrane/electrode system, resulted in thin membranes that absorb more water than NCD membranes and have equal and/or higher proton conduction compared with the NCD.

In order to separate vanadium from the waste membrane solution without changing the composition of the membrane ionomer, an ion-exchange method was used in this study to recover vanadium ion from the solution. The ion-exchange process is a reaction conducted by the ion-exchange resin where functional groups can absorb cations and anions from the solution. Through the adsorption and eluting steps, the target ion can be separated. The reaction of ion exchange is shown in Equations (3) and (4). The different techniques of adsorbing vanadium through resins are revealed in Table 2 [17–21].

In this study, the vanadium ion was released from the waste membrane by dissolving the membrane in a 50% alcohol solution. The vanadium was formed as VO²⁺ in the waste membrane solution. Therefore, this study used a strong acid cation-exchange resin, Dowex G26, which had high vanadium adsorption capacity, to absorb vanadium. The study of the adsorptive behavior and optimal parameters were explored in the batch and column experiments.

Then, VO^{2+} was eluted by HCl to obtain an enrichment solution, and the V_2O_5 was obtained through precipitation and calcination methods. The recycled membrane was prepared after the ion-exchange process by recasting vanadium-free membrane dispersion. The characteristics of the recycled membrane, such as the moisture, FTIR spectra, ion-exchange capacity, and ion conductivity, are discussed. The distinctions between the recycled membrane, commercial membrane, and waste membrane are investigated as well. According to the results, we investigate whether the ion-exchange method can recover vanadium without affecting the composition of the membrane solution.

$$M_1^+ + \text{Rc} \cdot M_2 \rightarrow M_2^+ + \text{Rc} \cdot M_1 \text{ (for a cation-exchange resin)}$$
 (3)

$$M_3^- + \text{Ra} \cdot M_4 \rightarrow M_4^- + \text{Ra} \cdot M_3 \text{ (for an anion-exchange resin)}$$
 (4)

where M_1^+ and M_2^+ are two different cations; M_3^- and M_4^- are two different anions; and Rc and Re are the cation and anion-exchange resin, respectively.

Materials **2022**, 15, 3749 4 of 16

TT 11 6	D: ((. 1 .			1.	.1 1	
Table 2	I litterent	techniques	ot reco	vering v	anadııım	through	resins
IUDIC 2.	Different	teerinques	or reco	vermes v	anaanam	unougn	i Comio.

Author	Resin	Description	
Zeng L. et al. [17]	D314	The loading of V on weak base resin D314 from sulfuric acid leach solutions of stone coal containing 2.06 g/L V (V_2O_5) was found to be 260 mg/mL with a contact time of 60 min at pH = 4, giving a recovery of 99%.	
Li W. et al. [18]	ZGA414 D202 D453 D301FC ZGA351	Anion-exchange resin ZGA414 was tested as its optimum adsorption capacity compared w D202, D453, D301FC, and ZGA351 resins. Ion exchange tests indicated that only V(V) was loa from the synthetic solution at pH $>$ 1.5, while it was difficult to separate V(V) from Fe(III), what also made the resin toxic.	
Fan Y. et al. [19]	D314	To recover vanadium from vanadium-containing chromate solution, the separation of vanadium from chromium using the weak base resin D314 both in batch and column test was studied. Experimental results showed that, in the pH range of 2.5–6.5, by double-adsorption with the resin, vanadium and chromium can be completely separated and recovered from vanadium-containing chromate solution.	
Fritz J. S. et al. [20]	Dowex 50W-x8	Vanadium is quantitatively removed as a vanadium(V) ⁻ hydrogen peroxide complex; the other metal ions are eluted later with stronger acids. Varying ratios of vanadium(V) to iron(lll) up to 1:100 are separated.	
Drużyński S. et al. [21]	Dowex 1-x8	Three types of polymer strongly acidic ion exchangers were used. The ion-exchange resins differed in terms of granularity and their ion-exchange capacity. As a result, breakthrough curves were made for three main components of the test extract, i.e., ions of vanadium, iron, and potassium. On this basis, the optimum conditions for the removal of iron ions from the solution were defined, and the technological concept of the process in the semitechnical scale was proposed.	

2. Materials and Methods

2.1. Materials

A waste Nafion 117 membrane, which underwent a VFB lifespan test, was used as the material for this research. The membrane was dissolved in a 50% ethanol (C_2H_5OH , >99.5%, ECHO Chemical, Miaoli, Taiwan) solution to obtain a membrane dispersion where the concentration of vanadium detected by ICP-OES was 74 mg/L (2.96 mg/g in the solid membrane). The detailed characterization information of membrane dispersion is shown in Table 3.

Table 3. Characterization information of the waste Nafion 117 membrane dispersion.

Characterization	Data
Concentration of membrane	2.5%
Concentration of vanadium	74 mg/L
pH value	2.01
ORP value	300 mV

Oxovanadium sulfate (VOSO₄, 99.9%, Alfa Aesar Haverhill, MA, USA) and a commercial 5% Nafion dispersion were used to make the stimulated waste membrane dispersion for the ion exchange experiment. Other chemicals, such as Dowex G26 resin (Lenntech, Delfgauw, Netherlands), hydrochloric acid (HCl, \geq 36.5%, Sigma-Aldrich, St. Louis, MO, USA), ammonium hydroxide (NH₄OH, 30–33%, Sigma-Aldrich, St. Louis, MO, USA), ammonium chloride (NH₄Cl, 99.5%, SHOWA, Osaka, Japan), and dimethyl sulfoxide (DMSO, 99%, Sigma-Aldrich, St. Louis, MO, USA), were utilized without further purification.

2.2. Equipment

Inductively coupled plasma optical emission spectrometry (ICP-OES 2100DV, PerkinElmer optima 2100 DV; Varian, Vista-MPX, PerkinElmer, Waltham, MA, USA) was applied to detect the concentration of vanadium in the solution. X-ray diffraction (XRD; DX-2700,

Materials 2022, 15, 3749 5 of 16

CEPHAS, Taipei City, Taiwan) was used to analyze the structure of crystalline material. The chemical bonds of the materials were revealed by Fourier Transformation Infrared Spectrometer (FTIR; EQUINOX 55 Bruker-AXS, BRUKER, Billerica, MA, USA). The TG analysis was used to detect the calcination temperature of vanadium product by Thermogravimetry/Differential Thermal Analysis Thermoanalyzer (TG-DTA, NETZSCH-409PC, Netzsh, Selb, Germany). The electrochemical impedance spectroscopy was operated by Solartron Analytical-SI 1260 (SI 1260, Solartron Analytical, Shanghai, China).

2.3. Metal Separation and Purification

In this study, the vanadium ion was released from the waste membrane by dissolving the membrane in a 50% alcohol solution. Then, the ion exchange batch and column experiments were conducted using Dowex G26 resin. Dowex G26 is a strong acid exchange resin that can adsorb cations efficiently [22,23]. The adsorptive behavior of vanadium through resin and the optimal parameters of the flow rates and bed volumes were investigated in this research. After that, the vanadium was eluted by HCl to obtain an eluting solution. Finally, the vanadium product was received by ammonium salt precipitation and calcination methods to recover the V_2O_5 .

2.3.1. Ion Exchange Batch Experiment

The pH value of the membrane dispersion was 2, which made the vanadium ion in the dispersion convert to cation complexion. Dowex G26 was then used to adsorb vanadium from the membrane solution in this research. In the adsorption step, 0.1 g resin was added into the six solutions with the different initial concentrations of VO^{2+} (10, 20, 50, 100, 200, and 400 ppm) and adsorbed VO^{2+} for 24 h. The adsorption isotherms described by means of the Langmuir and Freundlich isotherms were used to investigate the adsorptive behavior of vanadium. In the eluting step, HCl was used to desorb vanadium from resin. The parameters of the eluent molarities (0.1–2 M) in the eluting experiment were set up.

2.3.2. Ion Exchange Column Experiment

In the ion exchange column experiment, the Dowex G26 resin was filled in a column of 4 mL with a diameter of 1.12 cm. The membrane dispersion was pumped into the column with a specific flow rate. The ion exchange was operated through the contact of resin and liquid in the column. The tail liquid was collected by the automatic collector, and the concentrations of vanadium were analyzed by ICP-OES. The breakthrough curve was plotted by the results of the experiment. The breakpoint was defined when the concentration was equal to 5% C_e (concentration of adsorbate in the liquid when the adsorption is in equilibrium). In the eluting part, HCl was an eluting solution to obtain vanadium. In the column experiment, the parameters of the flow rate (0.7, 1, and 1.4 mL/min) and total bed volume (170 BV) were set to obtain the optimal adsorption efficiency.

2.3.3. Precipitation and Calcination

The eluting solution was the solution with a high vanadium concentration obtained after the ion-exchange process. The vanadium ion could be precipitated by controlling the pH value and adding ammonium chloride to gain ammonium metavanadate (NH $_4$ VO $_3$). In the precipitation step, the parameters of pH value (2–7) and nNH $_4$ Cl:nV (1–5:1) were set to find the optimal precipitation rate. After the precipitation procedure, the vanadium oxide (V $_2$ O $_5$) could be received through calcination, and the operating temperature was determined by the result of TG/DTA.

2.4. Membrane Recast

The vanadium-free membrane dispersion could be received after the ion-exchange process. In this study, the dispersion was recast to obtain the recycled membrane, and the characteristics were analyzed as well.

Materials 2022, 15, 3749 6 of 16

2.4.1. Preparation of the Recycled Membrane

The dimethyl sulfoxide (DMSO) was a low toxicity organic solvent used to replace the solvent of membrane dispersion to obtain a higher mechanical strength of the membrane [24]. The membrane dispersion was placed on a clean Petri dish and heated by oven at $160\,^{\circ}\mathrm{C}$ for 1 h to obtain a recycled membrane. The recycled membrane was boiled in deionized water (DI water) before peeling from the Petri dish and was then stored in DI water.

2.4.2. Characterizations

The characteristics, including the moisture, FTIR, ion-exchange capacity, and ion conductivity, were established. The results were compared with the waste membrane and commercial membrane, which were made by using the same casting process of preparing the recycled membrane.

Membrane Moisture

The membrane moisture was measured through the difference between the dry and wet weight. The dry weight (W_{dry}) of the membrane was measured after drying the membrane at 50 °C for 24 h in the oven. The wet weight (W_{wet}) was measured after immersing the dried membrane in DI water for 24 h. The membrane moisture was calculated by Equation (5).

$$A(\%) = \frac{W_{wet} - W_{dry}}{W_{wet}} \times 100 \tag{5}$$

Fourier Transform Infrared (FTIR)

To investigate the chemical bond change of the membrane, which occurred during the ion exchange and recast process, the FTIR analyses were conducted in the range of $500\text{--}4000~\text{cm}^{-1}$.

Ion-Exchange Capacity (IEC)

The ion-exchange capacity was measured by the titration method. The $1~\rm cm^2$ dry membrane was immersed in $10~\rm mL$ $0.01~\rm M$ NaCl for $24~\rm h$. After removing the membrane, the remaining solution was titrated by $0.01~\rm M$ NaOH, and phenolphthalein was used as the indicator. The IEC was calculated using Equation (6)

$$I = \frac{0.01 \times Vol_{NaOH}}{W_{dry}} \tag{6}$$

where I is the ion-exchange capacity (meq/g); W_{dry} is the dry sample weight; and Vol_{NaOH} is the titrant volume at endpoint (mL).

Ion Conductivity

Electrochemical impedance spectroscopy was performed to measure the ion conductivity. The membrane was held between two electrode probes connected to an AC power generator with a contacting area of $1.767~\rm cm^2$. The Nyquist plot was recorded between $0.01-10^6~\rm Hz$, and the amplitude was $10~\rm mV$. The resistance of the membrane was obtained from the plot. The proton conductivities of the membranes were calculated using Equation (7).

$$\sigma = \frac{L}{R \times A} \tag{7}$$

where the σ is proton conductivity (Scm⁻¹); L and A are the thickness (cm) and contacting area of the membrane (cm²), respectively; and R is the impedance of membrane (Ω), and this was obtained through the Precision Impedance Analyzer.

Materials **2022**, 15, 3749 7 of 16

3. Results and Discussion

3.1. Circulation of Vanadium

3.1.1. Ion Exchange Batch Equipment

In this study, 0.1 g resin was added to the six solutions with different initial concentrations of VO²⁺ (10, 20, 50, 100, 200, and 400 ppm) and adsorbed VO²⁺ for 24 h. The relationship between the C_e (concentration of adsorbate in the liquid when adsorption is in equilibrium) and q_e (equilibrium adsorption capacity of the adsorbent) was used to create an isothermal adsorption curve (Figure 3). The result demonstrates that the maximum adsorption capacity was 86.9 mg/g.

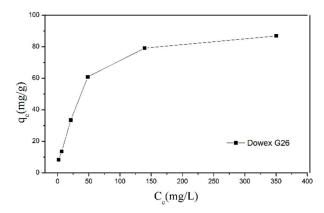


Figure 3. Isothermal adsorption curve of VO²⁺ through Dowex G26 resin.

To obtain high accuracy of the maximum adsorption capacity and adsorptive behavior, Langmuir and Freundlich equations were used to create the figures [25,26]. Equation (8) and Figure 4 illustrate the Langmuir equation and linear regression between C_e and C_e/q_e . The maximum adsorption capacity q_m and adsorption equilibrium constant K_L were gained by calculating with Equation (9) and linear regression equation (Table 4). Equation (9) and Figure 5 reveal the Freundlich equations and linear regression between lnC_e and lnq_e , and the empirical constant n and the adsorption equilibrium constant K_F could be obtained (Table 4). According to the correlation coefficient R^2 of two equations, the adsorptive behavior of Dowex G26 fits with the Langmuir model. It presents that the resin had a uniform adsorption position on the surface and that the theoretical maximum adsorption capacity was 94.34 mg/g.

$$\frac{C_e}{q_e} = \frac{C_e}{q_m} + \frac{1}{q_m K_L} \tag{8}$$

$$lnq_e = lnK_F + \frac{1}{n}lnC_e \tag{9}$$

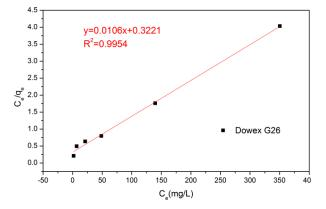


Figure 4. Langmuir isothermal model of VO²⁺ through Dowex G26 resin.

Materials 2022, 15, 3749 8 of 16

Langmuir Model ($R^2 = 0.9954$)	Freundlich Model ($R^2 = 0.9329$)
$q_m = 1/\text{slope}$	n = 1/slope
1/0.0106 = 94.34 mg	1/0.4851 = 2.06
$K_L = 1/(q_m \times \text{intercept})$	$K_F = e^{\text{intercept}}$
$1/(94.34 \times 0.3221) = 0.0320$	1.8987 _ 6 69

Table 4. The data of the Langmuir model and Freundlich model.

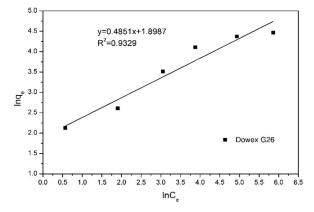


Figure 5. Freundlich isothermal model of VO²⁺ through Dowex G26 resin.

At the eluted step, different molarities of HCl (0.1, 0.5, 1, 1.5, and 2) were used to desorb vanadium from the saturated resin. Table 5 demonstrates that the elution efficiency reached 99.5% by choosing 1 M HCl to desorb vanadium. The elution efficiencies decreased when using higher concentrations of acid because the strong acid may damage the resin. Under this condition, the optimal parameter of eluent molarity was chosen as 1 M HCl.

Table 5	Flution	officioncia	es of differen	t malarities	of HCl
Table 5.	Elution	emciencie	es of alfferen	t moiarities	OI TICI.

Eluent Molarity of HCl (M)	Elution Efficiency (%)
0.1	76.9
0.5	98.5
1	99.5
1.5	95.3
2	79.3

3.1.2. Ion Exchange Column Equipment

The column experiment was conducted under the optimal conditions in which Dowex G26 and 1 M HCl were used as the resin and eluent, separately, at room temperature. The results of the flow rate are illustrated in Figure 6. The breakthrough curves at flow rates of 0.7 and 1.0 mL/min demonstrated similar results in which the breakpoint (5% C_e) was at 70 BV; however, the breakpoint at a flow rate of 1.4 mL/min was at 100 BV. The result represents that the increase in flow rate reduced the contact time between the resin surface and solution and caused a decrease in the adsorption capacity of the resins. Setting the flow rate at 1.0 mL/min had the optimal adsorption performance and economic benefit. Under this circumstance, the adsorption capacity was 81.86 mg/g.

Materials 2022, 15, 3749 9 of 16

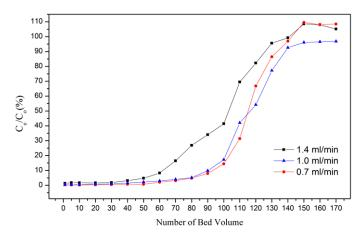


Figure 6. Adsorption breakthrough curve of VO²⁺ through Dowex G26 resin.

In the column eluting experiment, 1 M HCl was used to elute vanadium from resin, and the eluting solution was then obtained after the process. The result of the eluting breakthrough curve is illustrated in Figure 7. The total BV was 5 BV, and the concentration of vanadium was 1596.72 ppm in the eluting solution. The eluting efficiency in this procedure was 97.5%, and the concentration ratio was 21.29. After the eluting process, H^+ from HCl was adsorbed by the resin, and VO^{2+} was desorbed to the HCl solution. Through this procedure, the Dowex G26 resin could be regenerated and reused.

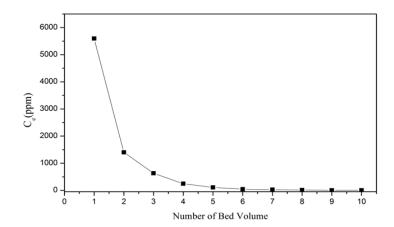


Figure 7. Eluting breakthrough curve of VO²⁺ through 1 M HCl.

3.1.3. Precipitation and Calcination

In this part, ammonium chloride was added to precipitate the NH_4VO_3 . The pH value was adjusted by NH_4OH and HCl, and the amount of ammonium chloride was controlled to receive the best precipitation rate. The results are demonstrated in Figures 8 and 9. As a result, the optimal parameters were set as pH 5 and $nNH_4Cl:nV = 2:1$. Under these conditions, the precipitation rate was 97.8%.

The NH_4VO_3 was achieved after precipitation, and the TG analysis was used to detect the calcination temperature. Based on the TG diagram (Figure 10), the temperature was set at 350 °C to make NH_4VO_3 ultimately become vanadium oxide (V_2O_5) , and the V_2O_5 product could then be applied in many different areas [27,28]. The XRD analysis and purity of V_2O_5 are shown in Figure 11 and Table 6. The purity was higher than 99%, and the total recovery rate was 95.04%.

Materials **2022**, 15, 3749

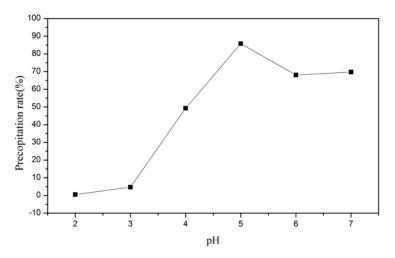


Figure 8. Precipitation rate of NH_4VO_3 with the pH value.

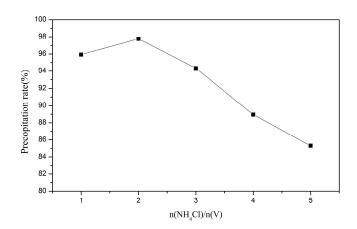


Figure 9. Precipitation rate of NH_4VO_3 with the amount of NH_4Cl .

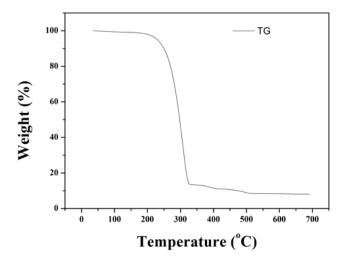


Figure 10. TG analysis of NH₄VO_{3.}

Materials 2022, 15, 3749 11 of 16

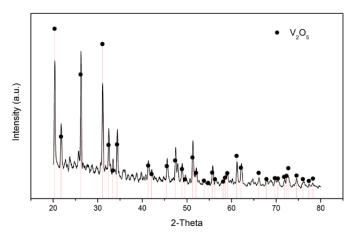


Figure 11. XRD analysis of V₂O₅.

Table 6. Composition of V_2O_5

Compounds	Content (%)
V_2O_5	99.09
Na ₂ O	0.41
MgO	0.19
K ₂ O	0.31
Fe ₂ O ₃	<0.01

3.2. Recast Membrane Characterization

The various characteristic analyses were done to verify the reusability of the recycled membrane. The same analyses were conducted on the commercial membrane and waste membrane for comparison. The results are shown below.

3.2.1. Membrane Moisture

Membrane moisture is one of the critical parameters affecting the proton conduction and mechanical stability of the membrane. The moisture of different membranes is presented in Table 7. As shown in Table 7, the moisture of the recycled membrane was familiar to the commercial membrane. The waste membrane has higher moisture than the recycled membrane because the vanadium ion fouling in the waste membrane could be formed with water molecules. Therefore, the vanadium penetration would not lead to a moisture decrease.

Table 7. The moisture of different membranes.

	W_{dry}	W_{wet}	Moisture (%)
Recycled membrane	0.0364	0.051	25.98
Commercial membrane	0.0384	0.054	28.89
Waste membrane	0.0341	0.043	26.55

3.2.2. FTIR Spectra

FTIR was used in this study to analyze the chemical bonding of the membrane to verify if the microstructure of the recycled membrane was affected. The results are presented in Figures 12 and 13, in which Figure 12a–c shows the spectra in the range of wavenumbers $1000-3000~\text{cm}^{-1}$, and Figure 13a–c illustrates the identical spectra but focuses on the range of wavenumbers $700-1800~\text{cm}^{-1}$.

Materials **2022**, 15, 3749

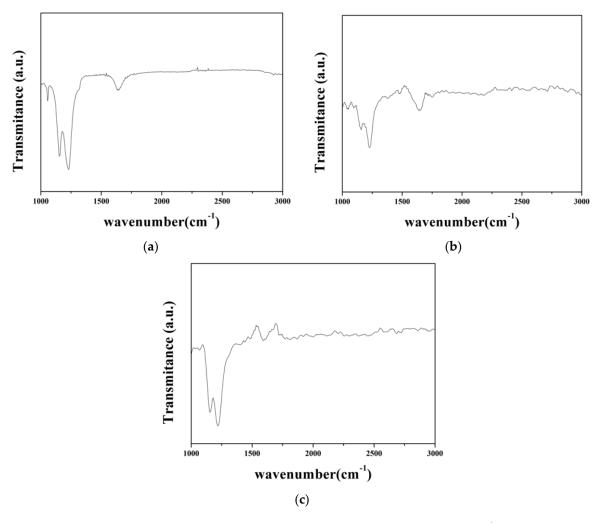


Figure 12. FTIR spectra in the range of wavenumbers 1000–3000 cm⁻¹ of (**a**) commercial membrane, (**b**) recycled membrane, and (**c**) waste membrane.

The absorption peaks and corresponding bonds of Nafion spectra are listed in Table 8. As shown in Figure 12, the prominent characteristic peaks of the commercial membrane meet the Nafion spectra. The characteristic peaks of the recycled membrane matched Nafion spectra as well; however, the absorption intensity appeared weaker. The reason may be caused by the microstructure change during the ion-exchange process and membrane recast. The absorption spectra of the waste membrane were familiar to the commercial membrane; however, the characteristic peak at wavenumber 1056 cm⁻¹ was not evident in Figure 13 because the vanadium occupied the sulfonic acid groups.

Table 8. The absorptions peaks and corresponding bonds of the Nafion spectra.

Wavenumber (cm ⁻¹)	Chemical Bonds
969	C-O-C
1056	-SO ₃ H
1143	CF ₂
1202	CF ₂ SO ₃

Materials **2022**, 15, 3749

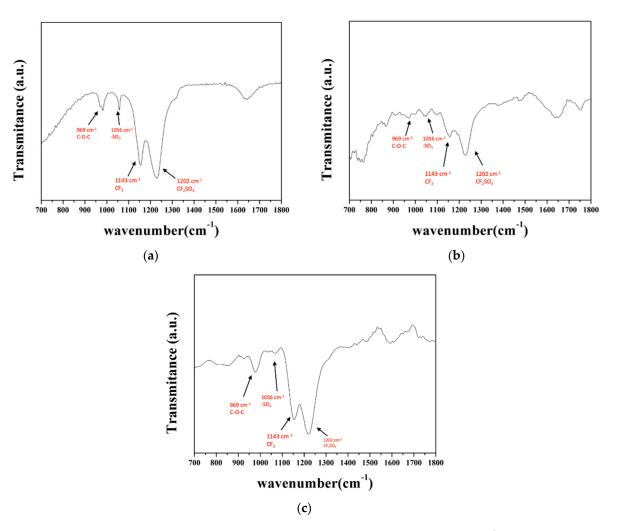


Figure 13. FTIR spectra in the range of wavenumbers $700-1800 \text{ cm}^{-1}$ of (a) commercial membrane, (b) recycled membrane, and (c) waste membrane.

3.2.3. Ion-Exchange Capacity

The ion-exchange capacity (IEC) was used to evaluate the ion exchangeability of sulfonic acid groups in the proton-exchange membrane. The IEC may be affected by the total amount of sulfonic acid groups and the degree of exposure. Typically, the higher IEC represented the higher ion conductivity. The results are shown in Table 9, and the IEC of the waste membrane was only 80% of the commercial membrane, which means the acid groups were occupied by vanadium ion; therefore, the ion exchange could not be performed. The IEC of the recycled membrane reached 90% of the commercial membrane, which means the IEC increased because the acid groups were released after adsorbing vanadium ions through the ion-exchange process.

Table 9. Ion-exchange capacity of the three membranes.

	Weight (g)	IEC (meq/g)
Recycled membrane	0.0248	0.565
Commercial membrane	0.0231	0.628
Waste membrane	0.0256	0.508

Materials 2022, 15, 3749 14 of 16

3.2.4. Ion Conductivity

The ion conductivity was one of the indicators to evaluate whether the membrane could be used as the proton-exchange membrane of the vanadium flow battery. The ion conductivity was calculated by Equation (7) after measuring the impendence of the membrane. The impendence was obtained by electrochemical impedance spectroscopy.

The Nyquist plots of three membranes are presented in Figure 14, and the results of the ion conductivity are presented in Figure 15. As shown in Figure 15, the ion conductivity of the recycled membrane was half of the commercial membrane, which was 6.6-times larger than the waste membrane. The ion conductivity of the recycled membrane increased because the vanadium ion was removed through Dowex G26 resin; however, it could not reach the same level as the commercial membrane. This behavior could be explained as the microstructure change occurring during the ion exchange or recast process, decreasing the ability of proton transport in the membrane.

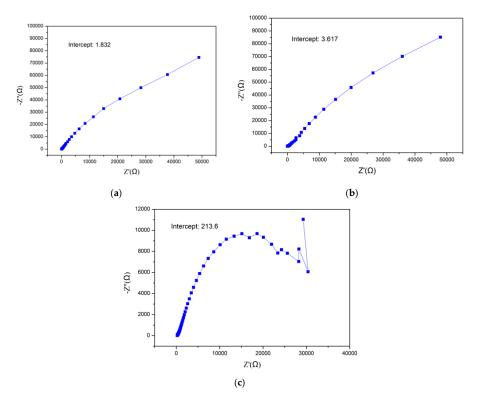


Figure 14. The Nyquist of (a) a commercial membrane, (b) recycled membrane, and (c) waste membrane.

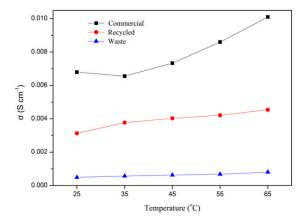


Figure 15. The comparison of ion conductivity of three membranes at different temperatures.

Materials **2022**, 15, 3749 15 of 16

4. Conclusions

This study is divided into two parts: the recovery of vanadium by ion exchange and the recast of the proton-exchange membrane.

- 1. In the ion-exchange batch experiment, according to the results of the adsorption isotherms, the adsorptive behavior of Dowex G26 fit with the Langmuir model. This indicates that the resin had a uniform adsorption position on the surface and that the theoretical maximum adsorption capacity was 94.34 mg/g.
- 2. In the ion-exchange column experiment, the optimal parameters were set at the flow rate of 1 mL/min, in which the adsorption capacity was 81.86 mg/g. During the eluting process, 1 M HCl was chosen as the eluent, and the eluting efficiency was 97.5%. The concentration of the enrichment solution was 1596.72 ppm.
- 3. In the precipitation process, the optimal parameters were set as pH = 5 and NH₄Cl:V = 2:1. In this case, the precipitation rate was 97.8%. The calcination temperature was set at 350 °C, and the purity of the V_2O_5 was over 99%.
- 4. The recycled membrane was obtained by recasting the vanadium-free membrane dispersion, and the characteristics of the membranes were studied. The membrane moisture of the recycled membrane was 25.98%, and the IEC was 0.565 meq/g. The results of FTIR and ion conductivity revealed that the vanadium in the recycled membrane was eliminated by the ion-exchange method; however, the microstructure of the recycled membrane was influenced during ion exchange or recasting.

By using the ion-exchange method, vanadium could be removed efficiently, and high purity of the vanadium product was obtained after enrichment, precipitation, and calcination, and this could be reused as a raw material in industry. The ion-exchange capacity and ion conductivity of the recycled membrane were significantly ameliorated; however, there is still room for improvement to reach the same level as the commercial membrane. In summary, the vanadium and membrane were recovered simultaneously from the waste vanadium flow battery. This research has great potential toward the goal of waste reduction and resource circulation.

Author Contributions: Conceptualization, Y.-A.C. and C.-H.L.; methodology, Y.-A.C.; validation, Y.-A.C., C.-H.L. and Y.-J.C.; formal analysis, Y.-A.C.; investigation, Y.-A.C. and C.-H.L.; resources, W.-S.C.; data curation, Y.-J.C.; writing—original draft preparation, Y.-A.C.; writing—review and editing, Y.-A.C. and C.-H.L.; visualization, Y.-A.C.; supervision, W.-S.C. All authors have read and agreed to the published version of the manuscript.

Funding: This research received no external funding.

Institutional Review Board Statement: Not applicable.

Informed Consent Statement: Not applicable.

Data Availability Statement: Not applicable.

Acknowledgments: We are pleased to acknowledge the support of the Laboratory of Resources Circulation (LRC).

Conflicts of Interest: The authors declare no conflict of interest.

References

- Gundlapalli, R.; Kumar, S.; Jayanti, S. Stack Design Considerations for Vanadium Redox Flow Battery. INAE Lett. 2018, 3, 149–157.
 [CrossRef]
- 2. Knehr, K.; Kumbur, E. Open circuit voltage of vanadium redox flow batteries: Discrepancy between models and experiments. *Electrochem. Commun.* **2011**, *13*, 342–345. [CrossRef]
- Zhang, R.; Xia, B.; Li, B.; Cao, L.; Lai, Y.; Zheng, W.; Wang, H.; Wang, W.; Wang, M. A Study on the Open Circuit Voltage and State of Charge Characterization of High Capacity Lithium-Ion Battery Under Different Temperature. *Energies* 2018, 11, 2408.
 [CrossRef]
- 4. Summaries, M.C. U.S. Mineral Commodity Summaries 2021; U.S. Geological Survey: Reston, VA, USA, 2021; p. 200. [CrossRef]
- 5. Chen, R.; Kim, S.; Chang, Z. Redox Flow Batteries: Fundamentals and Applications; CRC Press: Boca Raton, FL, USA, 2017. [CrossRef]

Materials 2022, 15, 3749 16 of 16

6. Choi, C.; Kim, S.; Kim, R.; Choi, Y.; Kim, S.; Jung, H.-Y.; Yang, J.H.; Kim, H.-T. A review of vanadium electrolytes for vanadium redox flow batteries. *Renew. Sustain. Energy Rev.* **2016**, *69*, 263–274. [CrossRef]

- 7. Rychcik, M.; Skyllas-Kazacos, M. Characteristics of a new all-vanadium redox flow battery. *J. Power Source* **1988**, 22, 59–67. [CrossRef]
- 8. Mauritz, K.A.; Moore, R.B. State of Understanding of Nafion. ChemInform 2004, 35, 4535–4586. [CrossRef]
- 9. Hsu, W.Y.; Gierke, T.D. Ion transport and clustering in nafion perfluorinated membranes. *J. Membr. Sci.* **1983**, 13, 307–326. [CrossRef]
- 10. Lawton, J.S.; Aaron, D.S.; Tang, Z.; Zawodzinski, T.A. Qualitative behavior of vanadium ions in Nafion membranes using electron spin resonance. *J. Membr. Sci.* **2013**, 428, 38–45. [CrossRef]
- 11. Vijayakumar, M.; Bhuvaneswari, M.; Nachimuthu, P.; Schwenzer, B.; Kim, S.; Yang, Z.; Liu, J.; Graff, G.L.; Thevuthasan, S.; Hu, J. Spectroscopic investigations of the fouling process on Nafion membranes in vanadium redox flow batteries. *J. Membr. Sci.* **2011**, 366, 325–334. [CrossRef]
- 12. Zhou, Y.; Yu, L.; Wang, J.; Liu, L.; Liang, F.; Xi, J. Rational use and reuse of Nafion 212 membrane in vanadium flow batteries. *RSC Adv.* 2017, 7, 19425–19433. [CrossRef]
- 13. Xu, F.; Mu, S.; Pan, M. Recycling of membrane electrode assembly of PEMFC by acid processing. *Int. J. Hydrogen Energy* **2010**, 35, 2976–2979. [CrossRef]
- Moghaddam, J.A.; Parnian, M.J.; Rowshanzamir, S. Preparation, characterization, and electrochemical properties investigation of recycled proton exchange membrane for fuel cell applications. *Energy* 2018, 161, 699–709. [CrossRef]
- 15. Silva, R.; De Francesco, M.; Pozio, A. Solution-cast Nafion[®] ionomer membranes: Preparation and characterization. *Electrochim. Acta* **2004**, 49, 3211–3219. [CrossRef]
- 16. Laporta, M.; Pegoraro, M.; Zanderighi, L. Recast Nafion-117 thin film from water solution. *Macromol. Mater. Eng.* **2000**, 282, 22–29. [CrossRef]
- 17. Zeng, L.; Li, Q.; Xiao, L. Extraction of vanadium from the leach solution of stone coal using ion exchange resin. *Hydrometallurgy* **2009**, *97*, 194–197. [CrossRef]
- 18. Li, W.; Zhang, Y.; Liu, T.; Huang, J.; Wang, Y. Comparison of ion exchange and solvent extraction in recovering vanadium from sulfuric acid leach solutions of stone coal. *Hydrometallurgy* **2012**, *131–132*, *1–7*. [CrossRef]
- 19. Fan, Y.; Wang, X.; Wang, M. Separation and recovery of chromium and vanadium from vanadium-containing chromate solution by ion exchange. *Hydrometallurgy* **2013**, *136*, 31–35. [CrossRef]
- 20. Fritz, J.S.; Abbink, J.E. Cation Exchange Separation of Vanadium from Metal Ions. Anal. Chem. 1962, 34, 1080–1082. [CrossRef]
- 21. Drużyński, S.; Mazurek, K.; Białowicz, K. The Use of Ion Exchange in the Recovery of Vanadium from the Mass of a Spent Catalyst Used in the Oxidation of SO₂ to SO₃. *Pol. J. Chem. Technol.* **2014**, *16*, 69–73. [CrossRef]
- 22. Chen, W.-S.; Lee, C.-H.; Ho, H.-J. Purification of Lithium Carbonate from Sulphate Solutions through Hydrogenation Using the Dowex G26 Resin. *Appl. Sci.* **2018**, *8*, 2252. [CrossRef]
- 23. Lee, C.-H.; Chen, W.-S.; Wu, J.-Y. Adsorption of cesium from waste desalination brine through Dowex G26 resin and comparison with t-BAMBP/kerosene and t-BAMBP/C2mimNTf2 systems. *Desalination Water Treat.* **2021**, 236, 69–75. [CrossRef]
- 24. Xu, H.; Wang, X.; Shao, Z.; Hsing, I.-M. Recycling and regeneration of used perfluorosulfonic membranes for polymer electrolyte fuel cells. *J. Appl. Electrochem.* **2002**, *32*, 1337–1340. [CrossRef]
- 25. Langmuir, I. THE CONSTITUTION AND FUNDAMENTAL PROPERTIES OF SOLIDS AND LIQUIDS. II. LIQUIDS. 1. J. Am. Chem. Soc. 1917, 39, 1848–1906. [CrossRef]
- 26. Freundlich, H.M.F. Über die Adsorption in Lösungen. Z. Phys. Chem. 1907, 57U, 385-470. [CrossRef]
- 27. Li, H.; Tang, Z.; Liu, Y.; Robichaud, J.; Liang, J.; Jiang, W.; Djaoued, Y. Two-Dimensional V₂O₅ Inverse Opal: Fabrication and Electrochromic Application. *Materials* **2022**, *15*, 2904. [CrossRef] [PubMed]
- 28. Dąbrowska, G.; Filipek, E.; Tabero, P. New Solid Solution and Phase Equilibria in the Subsolidus Area of the Three-Component CuO–V₂O₅–Ta₂O₅ Oxide System. *Materials* **2021**, *15*, 232. [CrossRef] [PubMed]